



Flight Path Analysis Preliminary Findings Report

Presented to: Hollywood Burbank Airport Operations Committee May 21, 2018



-Opening Remarks

- -Purpose of Analysis
 - To respond to community concerns about the recent increase in overflights as a result of the SoCal Metroplex project implementation
- Presentation of Findings
 - -Community Input
 - -Number of Operations over Time
 - -Flight Corridor and Concentration
 - -Frequency of Flights
 - -Noise Monitor Levels
 - -Roles and Responsibilities





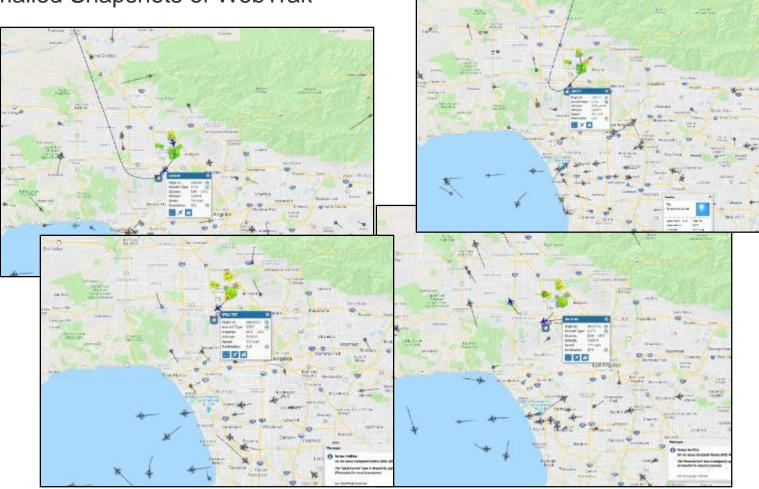
– March 29, 2018 meeting at the Buena Vista Branch Library

Community Members Summarized Comments
Frequency of flights and flight track locations
Altitudes are very low
Concerned about impact on property values
Not just a Burbank issue, but also a Studio City issue
Concerned about air quality/health effects
Not able to enjoy outdoor space
Since March 2017 noise has gotten worse
Overnight flights have become an issue since Metroplex (March 2017)
Request that L&B to come out to see aircraft events
Concerned about continued growth at the airport
Activity to/from Van Nuys Airport is part of the problem
Contacted FAA but received no answers/response
Concern about the 90-day filing window against FAA decisions
More concentration of departures over the same area
Lack of Metroplex notices for areas other than Burbank
Request noise levels from noise monitors to be presented in number of events above a certain level
The mountains create a canyon effect with noise bouncing from side to side
Concerns about safety and allowable distances between departures





- Emailed Snapshots of WebTrak







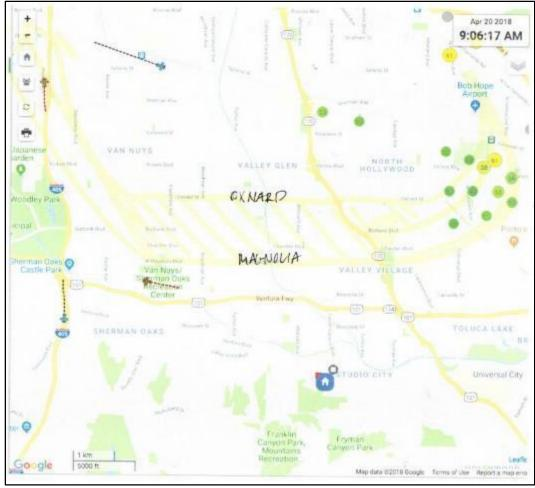
- April 12, 2018 visit to Studio City





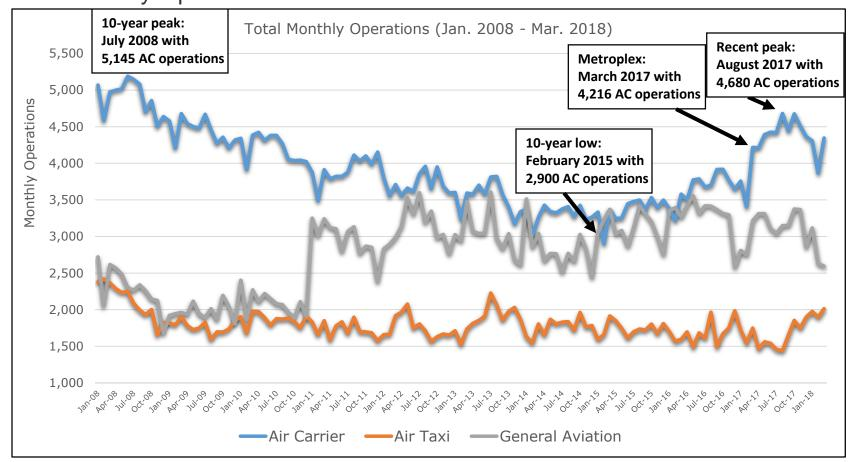












- Total Monthly Operations





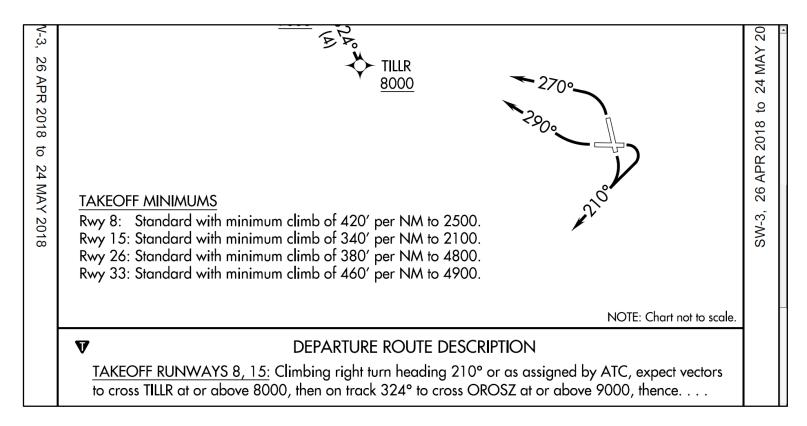
- Hollywood Burbank Airport Area







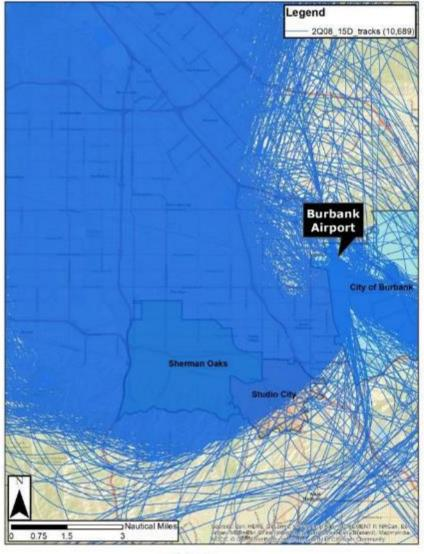
- Flight Procedure Charts - OROSZ TWO / SLAPP ONE / VVERA TWO (RNAV)







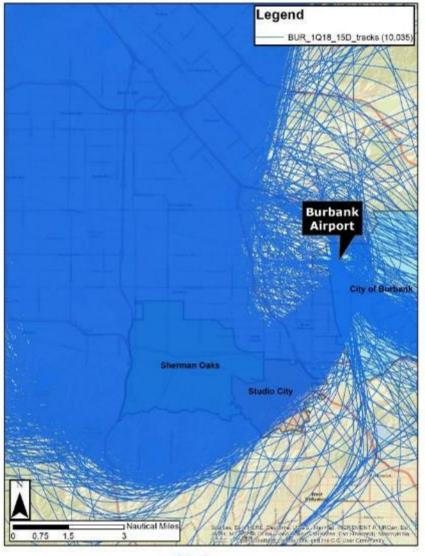
– Flight Tracks
 2nd Quarter 2008







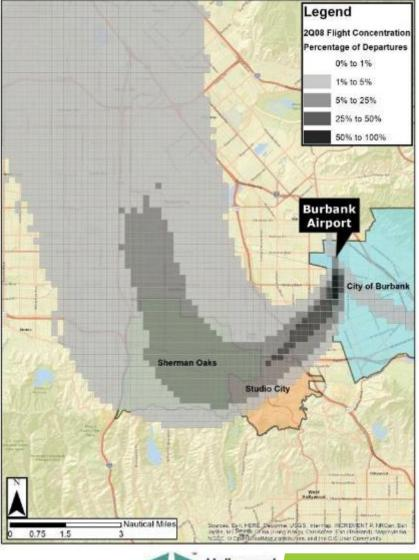
– Flight Tracks
 1st Quarter 2018







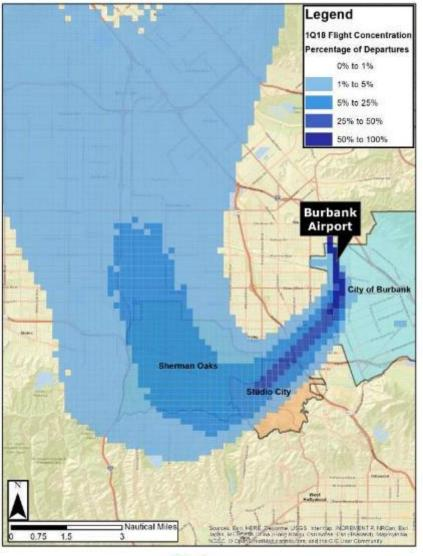
Flight Track Concentration
 2nd Quarter 2008







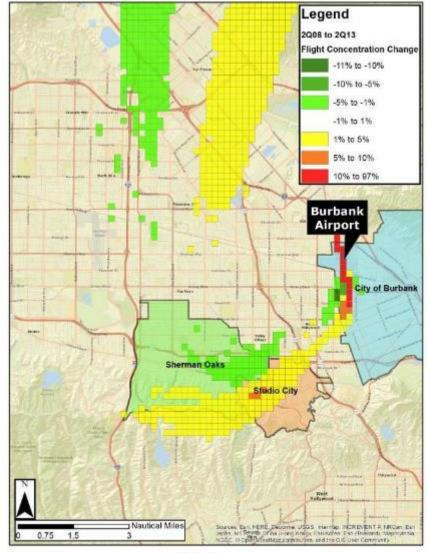
 Flight Track Concentration 1st Quarter 2018







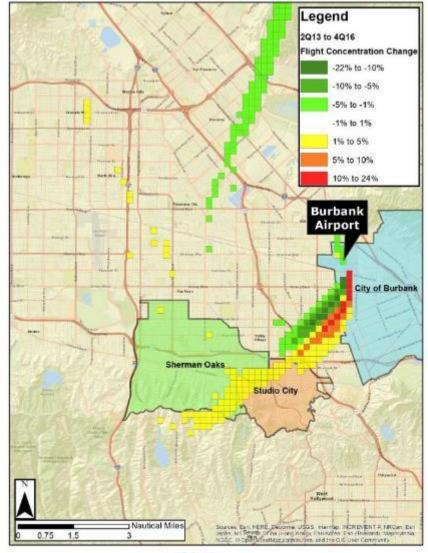
 Flight Track Concentration Changes from 2nd Quarter 2008 to 2nd Quarter 2013







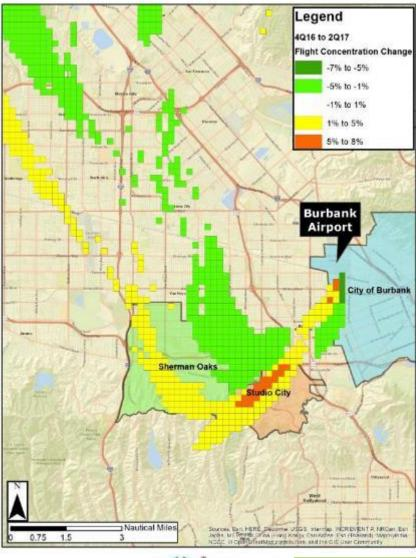
 Flight Track Concentration Changes from 2nd Quarter 2013 to 4th Quarter 2016







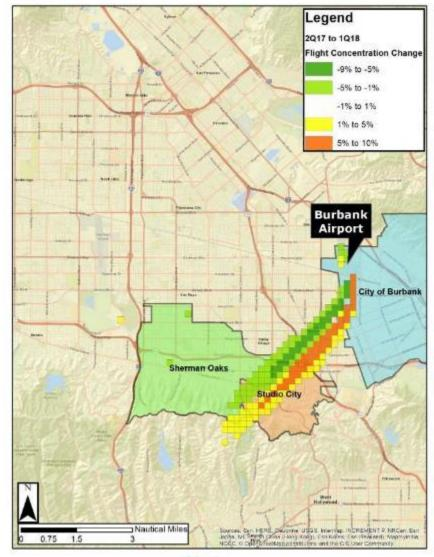
- Flight Track Concentration Changes from 4th Quarter 2016 to 2nd Quarter 2017
- Pre/Post Metroplex







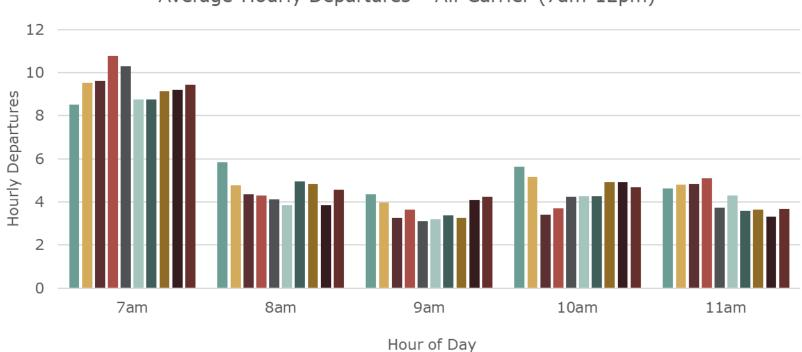
 Flight Track Concentration Changes from 2nd Quarter 2017 to 1st Quarter 2018







- Average Hourly Departures



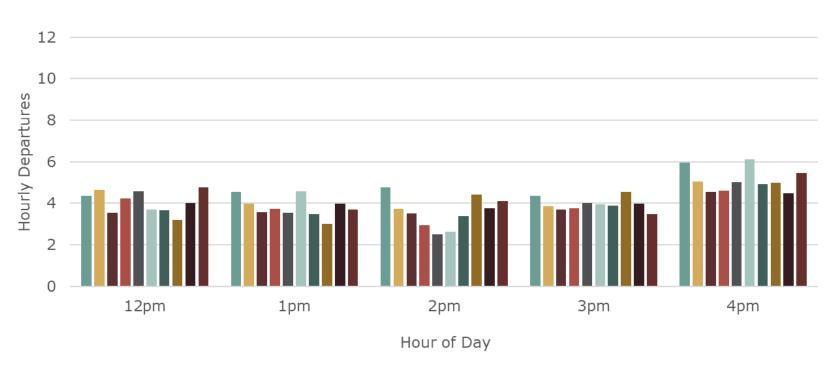
Average Hourly Departures - Air Carrier (7am-12pm)

■2008 ■2009 ■2010 ■2011 ■2012 ■2013 ■2014 ■2015 ■2016 ■2017





- Average Hourly Departures



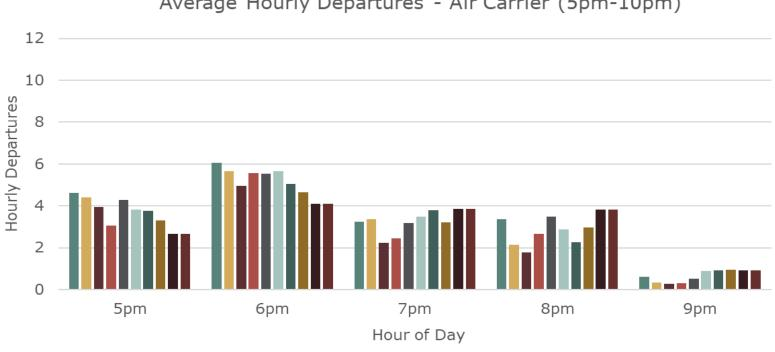
Average Hourly Departures - Air Carrier (12pm-5pm)

■ 2008 ■ 2009 ■ 2010 ■ 2011 ■ 2012 ■ 2013 ■ 2014 ■ 2015 ■ 2016 ■ 2017





- Average Hourly Departures



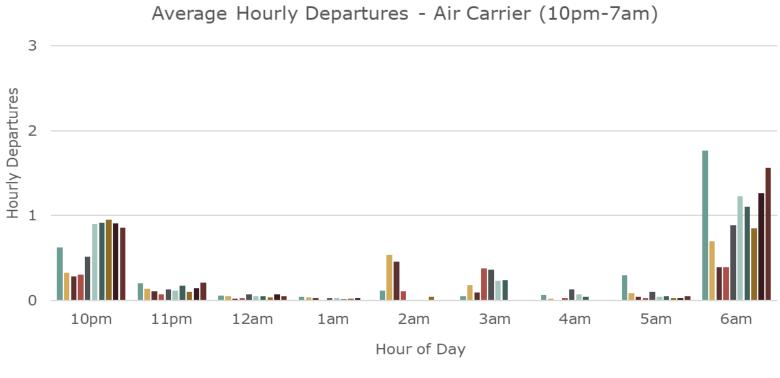
Average Hourly Departures - Air Carrier (5pm-10pm)

■2008 ■2009 ■2010 ■2011 ■2012 ■2013 ■2014 ■2015 ■2016 ■2017





- Average Hourly Departures



■2008 ■2009 ■2010 ■2011 ■2012 ■2013 ■2014 ■2015 ■2016 ■2017





Noise Monitor Levels

- Noise Monitor Map



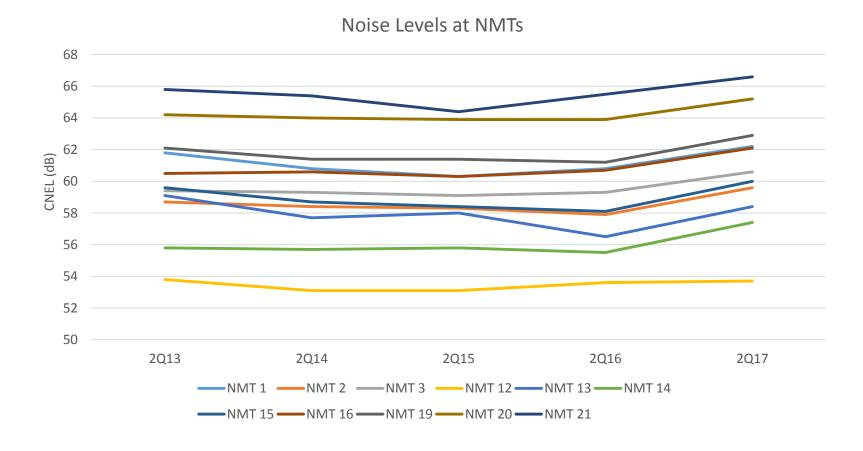
BURBANK AIRPORT - NOISE MONITOR LOCATIONS





Noise Monitor Levels

- Noise Monitor Map







Roles and Responsibilities

- Federal Aviation Administration
 - Air Traffic Organization (ATO)
 - Is responsible for safe and efficient flight activity
 - Has sole authority over the controlling of aircraft in flight and on the ground
 - Assigns aircrafts to runways based on operational factors
 - Modifies and develops new procedures at airports to improve safety and efficiency of the National Airspace System (NAS)
 - Airports Division (AD)
 - Ensures that the NAS is safe, efficient, and environmentally responsible and meets the needs of the traveling public
 - Works with airports to ensure that they meet FAA safety guidelines, to develop plans for future growth, and to address environmental impacts.
 - Provides funding through entitlements and grants to assist airport to maintain and improve facilities





– Hollywood Burbank Airport

- Provides a safe, efficient, and financially sustainable facility for airlines, general aviation users, tenants and the traveling public
- Strives to be a good neighbor to nearby communities by working with the FAA and aircraft operators
- Addresses community concerns regarding airport facilities and airport operations
- Complies with FAA safety and operational guidelines
- Promotes continuing air service
- Generates continuous economic benefits for the community at large
- Does not have the authority to control aircraft operations or design arrival or departure routes





- Airlines
 - Are responsible for the transport of people and cargo to and from an airport in a safe, comfortable, and financially profitable way.
 - Schedule their flights according to market demand and their business models as well as select the appropriate aircraft.
 - Airlines must comply with FAA air traffic control instructions and comply with airport voluntary noise abatement procedures when feasible.





Preliminary Conclusions

- Air Carrier operations have fluctuated over the past 10 years.
 - Depended on aviation market demand and not the SoCal Metroplex project implementation
- Departure flight track concentration shifted south during periods before and after the SoCal Metroplex implementation in March 2017
- Noise levels at monitors south of the airport increased due to an increase in airport operations. Not attributed to the SoCal Metroplex implementation
- The frequency of flights has remained consistent over the past 10 years.
 However, the frequency under the concentrated path has increased. The SoCal Metroplex implementation was not a factor





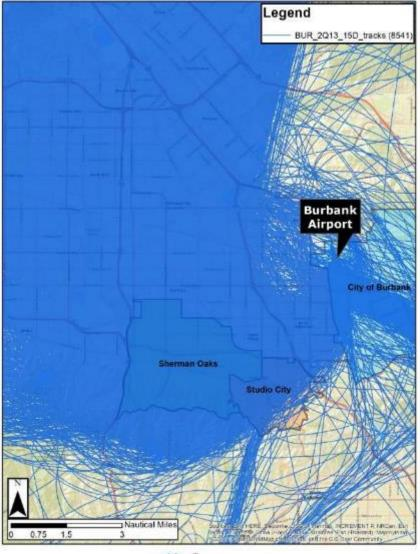
Thank You

-Questions?





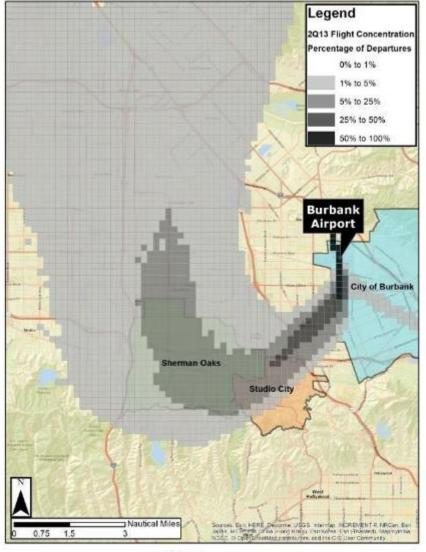
– Flight Tracks
 2nd Quarter 2013







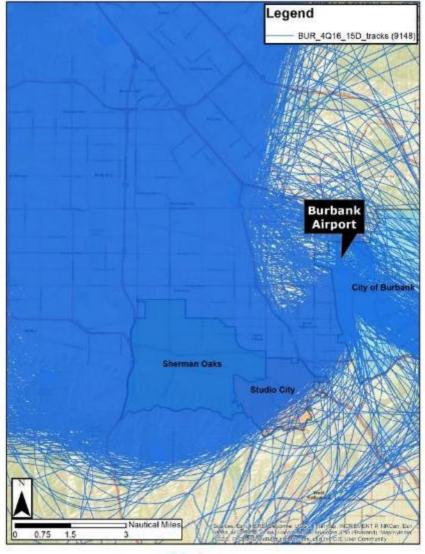
Flight Track Concentration
 2nd Quarter 2013







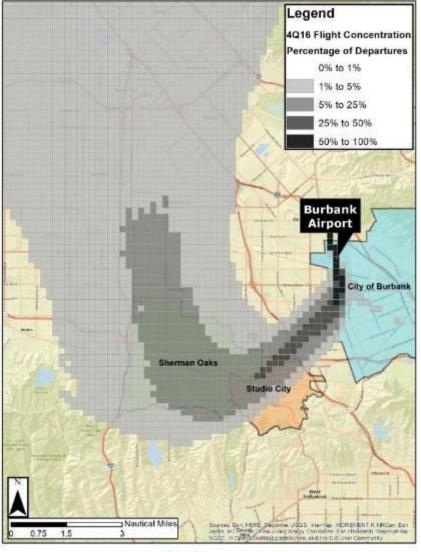
– Flight Tracks4th Quarter 2016







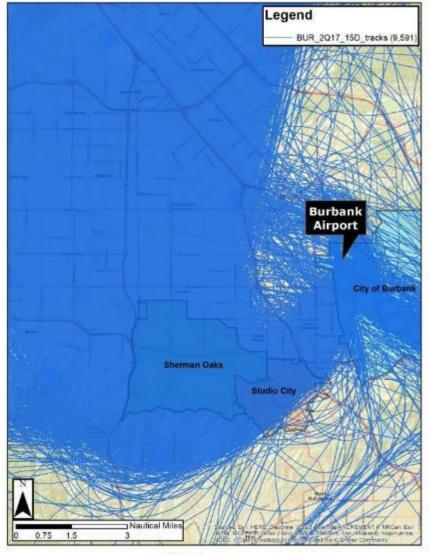
 Flight Track Concentration 4th Quarter 2016





Hollywood Burbank Airport

– Flight Tracks
 2nd Quarter 2017







- Flight Track Concentration 2nd Quarter 2017

