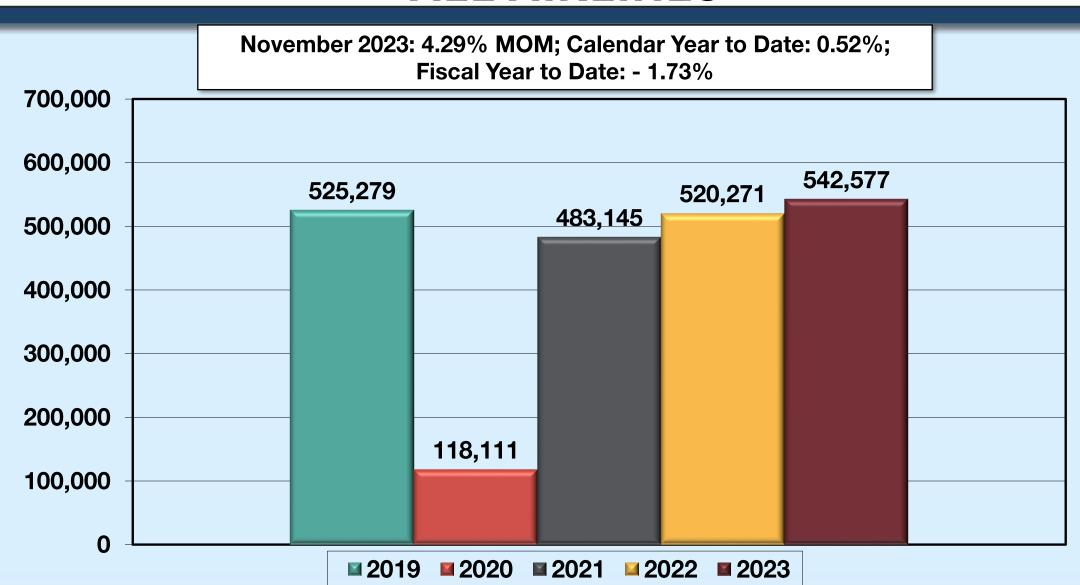


PASSENGER STATISTICS REPORT NOVEMBER 2023

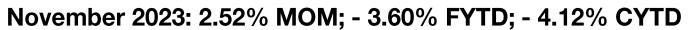
Burbank-Glendale-Pasadena Airport Authority

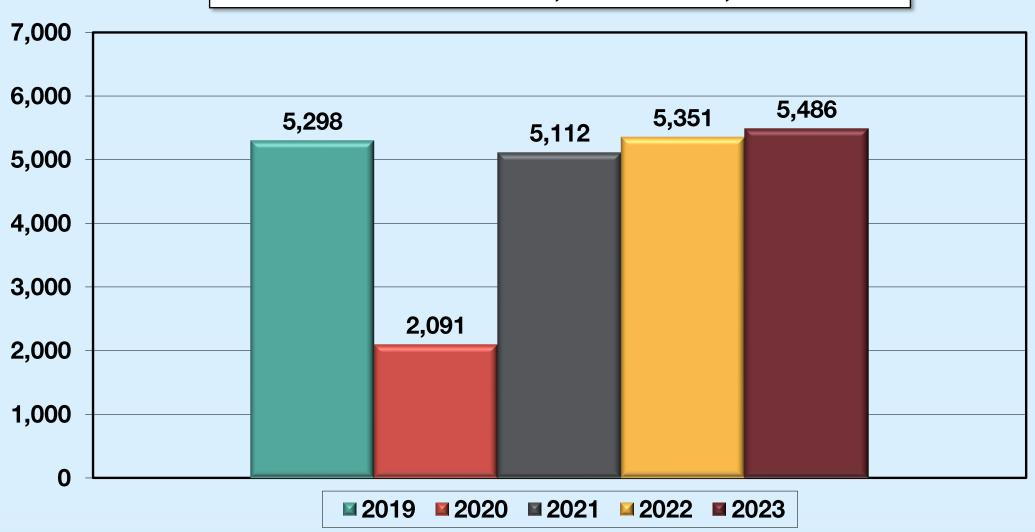
Prepared by
Nerissa Sugars, Director
Communications and Air Service

REVENUE PASSENGERS ALL AIRLINES



AIR CARRIER OPERATIONS ALL AIRLINES





LOAD FACTOR: NOVEMBER 2023 V. NOVEMBER 2022

TOTAL
Available
Seats:

2023

728,460

2022

733,504

- 5,044 seats % ▼ - 0.69%

TOTAL
Revenue
Passengers:

542,577

520,271

22,306 passengers % ▲ 4.29%

Load Factor: 74.48%

Load Factor: 70.93%