

February 1, 2024

### CALL AND NOTICE OF A REGULAR MEETING OF THE BURBANK-GLENDALE-PASADENA AIRPORT AUTHORITY

NOTICE is hereby given that a regular meeting of the Burbank-Glendale-Pasadena Airport Authority will be held on Monday, February 5, 2024, at 9:00 a.m., in the Airport Skyroom of Hollywood Burbank Airport, 2627 N. Hollywood Way, Burbank, California 91505.

In addition to attending the meeting in person, members of the public may observe the meeting telephonically and may offer comment in real time through the following number:

Dial in: (818) 862-3332

Terri Williams, Board Secretary Burbank-Glendale-Pasadena Airport Authority

### BURBANK-GLENDALE-PASADENA AIRPORT AUTHORITY

Regular Meeting of February 5, 2024 9.00 A.M.

The public comment period is the opportunity for members of the public to address the Commission on agenda items and on airport-related non-agenda matters that are within the Commission's subject matter jurisdiction. At the discretion of the presiding officer, public comment on an agenda item may be presented when that item is reached.

Members in-person attendance or participation at meeting of the Commission is allowed, members of the public are requested to observe the following rules of decorum:

- Turn off cellular telephones and pagers.
- Refrain from disorderly or boisterous conduct, including loud, threatening, profane, or abusive language, clapping, whistling, stamping, or other acts that disrupt or otherwise render unfeasible the orderly conduct of the meeting.
- If you desire to address the Commission during the public comment period, fill out a speaker request card and present it to the Board Secretary.
- Confine remarks to agenda items or to airport-related non-agenda matters that are within the Commission's subject matter jurisdiction.
- Limit comments to three minutes or to such other period of time as may be specified by the presiding officer.

The following activities are prohibited:

- Allocation of speaker time to another person.
- Video presentations requiring use of Authority equipment.

Any disclosable public records related to an open session item on a regular meeting agenda and distributed by the Authority to the Commission less than 72 hours prior to that meeting are available for public inspection at Hollywood Burbank Airport (2627 N. Hollywood Way, Burbank) in the administrative office during normal business hours.

In accordance with the Americans with Disabilities Act of 1990, if you require a disability-related modification or accommodation to attend or participate in this meeting, including auxiliary aids or services, please call the Board Secretary at (818) 840-8840 at least 48 hours prior to the meeting.

### AGENDA

### Monday, February 5, 2024

- 1. ROLL CALL
- PLEDGE OF ALLEGIANCE
- APPROVAL OF AGENDA
- 4. PUBLIC COMMENT (Public comment will be limited to a total of 20 minutes at the beginning of the meeting and will continue at the conclusion of the meeting, if necessary. Comments are limited to 3 minutes each, and the Authority President may limit this time if reasonable under the circumstances.)
- 5. CONSENT CALENDAR (Includes Minutes. Items on the Consent Calendar are generally routine in nature and may be acted upon by one motion unless removed for separate consideration.)
  - a. Committee Minutes (For Note and File)
    - 1) Executive Committee

(i) December 6, 2023 [See page 1]

2) Operations and Development Committee

(i) December 18, 2023 [See page 4]

3) Legal, Government and Environmental Affairs Committee

(i) December 18, 2023 [See page 7]

4) Finance and Administration Committee

(i) December 18, 2023 [See page 9]

b. Commission Minutes (For Approval)

1) January 16, 2024 [See page 12]

c. Treasurer's Report

1) October 2023 [See page 18]

d. Proposed Resolution No. 508 [See page 45]
Adopting the 2024 Authority Investment Policy

e. Amendment No. 3 to Airport Use Agreement [See page 54]
Avelo Airlines. Inc.

f. Declaration of Intent to Use Bond Proceeds for Reimbursement of Project Expenditures Incurred Before Bond Issuance Pursuant to U.S. Treasury Regulations Section 1.150-2

[See page 61]

g. Approval of Task Order 4Replacement Passenger Terminal Project

[See page 66]

- 6. ITEMS PULLED FROM CONSENT CALENDAR
- 7. EXECUTIVE DIRECTOR COMMENTS
- 8. COMMISSIONER COMMENTS
  (Commissioners may make a brief announcement, make a brief report on their activities, and request an agenda item for future meeting.)
- 9. PUBLIC COMMENT
- 10. ADJOURNMENT

### COMMISSION NEWSLETTER

Monday, February 5, 2024

### [Regarding agenda items]

### CONSENT CALENDAR

(Consent Calendar items may be enacted by one motion. There will be no separate discussion on these items unless a Commissioner so requests, in which event the item will be removed from the Consent Calendar and considered in its normal sequence on the agenda.)

- a. COMMITTEE MINUTES. Approved minutes of the Executive Committee meeting of December 6, 2023; approved minutes of the Operations and Development Committee meeting of December 18, 2023; approved minutes of the Legal, Government and Environmental Committee meeting of December 18, 2023; and approved minutes of the Finance and Administration Committee meeting of December 18, 2023; are included in the agenda packet for information purposes.
- b. COMMISSION MINUTES. A draft copy of the January 16, 2024, Commission special meeting minutes are attached for the Commission's review and approval.
- c. TREASURER'S REPORT. The Treasurer's Report for October 2023 is included in the agenda packet. At its special meeting on January 16, 2024, the Finance and Administration Committee voted unanimously (3–0) to recommend that the Commission note and file this report.
- d. PROPOSED RESOLUTION NO. 508 ADOPTING THE 2024 AUTHORITY INVESTMENT POLICY. A staff report is attached. Formerly mandated by State law and now currently recommended under Sections 53646(a)(2) and 53646(h) of the California Government Code ("Code"), the Commission annually reviews and approves an investment policy to identify policies and procedures for the prudent and systematic investment to be followed by the Authority Treasurer in the exercise of the investment authority delegated to him/her.

In preparation for the liquidity needs of the Replacement Passenger Terminal project, Staff recommends increasing the current maximum allowable amount of money market funds from 15% to 20% of the Authority's total investments, which also meets the requirements of the Code. All other requirements would remain the same from the 2023 Investment Policy. The Authority's Investment Manager, Columbia Management Investment Advisors LLC has also concurred that the 2023 Authority Investment Policy along with the increase in maximum amount for money market mutual funds is appropriate and still remains conservative and consistent with the Authority's overall investment criteria of capital preservation (safety) and liquidity. At its special meeting on January 16, 2024, the Finance and Administration Committee voted unanimously (3–0) to recommend that the Commission adopt the proposed Resolution approving the 2024 Investment Policy which reaffirms the current 2023 Investment Policy with one change to increase the maximum allowable amount of money market funds from 15% to 20%.

- e. AMENDMENT NO. 3 TO AIRPORT USE AGREEMENT AVELO AIRLINES, INC. A staff report is attached. At its special meeting on January 16, 2024, the Finance and Administration Committee voted unanimously (3–0) to recommend that the Commission approve the proposed Amendment No. 3 to the Airport Use Agreement with Avelo Airlines, Inc., for the reduction of 368 square feet of exclusive use space.
- f. DECLARATION OF INTENT TO USE BOND PROCEEDS FOR REIMBURSE-MENT OF PROJECT EXPENDITURES INCURRED BEFORE BOND ISSUANCE PURSUANT TO U.S. TREASURY REGULATIONS SECTION 1.150-2. A staff report is attached. The Authority plans to sell bonds to finance cost for the Replacement Passenger Terminal project. The current plan of finance anticipates the issuance of bonds in the second quarter of 2024, but the Authority may incur project expenditures before then. Pursuant to federal tax law, the Authority can make an official declaration of the intent under U.S. Treasury Regulations Section 1.150-2 to allow for the use of tax-exempt bond proceeds to make reimbursements for expenditures incurred before bond issuance.

At its special meeting on January 24, 2024, the Executive Committee voted unanimously (3–0) to recommend that the Commission adopt proposed Resolution No. 509 to declare the intent to reimbursement for RPT project expenditures incurred before bond issuance date.

g. APPROVAL OF TASK ORDER 4 – REPLACEMENT PASSENGER TERMINAL PROJECT. A staff report is attached. At its special meeting on January 24, 2024, the Executive Committee voted unanimously (3–0) to recommend that the Commission approve a proposed Task Order 4 for Holder Pankow Tec, a Joint Venture in the amount of \$55,750,716 to fund the following items related to the construction of the Replacement Passenger Terminal Project: 1) CGMP – 04, Site Utilities \$13,249,507; 2) CGMP – 05, Terminal Structure Steel \$42,501,209.

### MINUTES OF THE REGULAR MEETING OF THE EXECUTIVE COMMITTEE BURBANK-GLENDALE-PASADENA AIRPORT AUTHORITY

### **WEDNESDAY, DECEMBER 6, 2023**

A regular meeting of the Executive Committee was called to order on this date in the Airport Skyroom, 2627 N. Hollywood Way, Burbank, California, at 9:09 a.m., by Commissioner Williams.

1. ROLL CALL

Present: Commissioners Williams, Najarian and

**Talamantes** 

Absent: None

Also Present: Staff: Frank Miller, Executive Director;

John Hatanaka, Senior Deputy Executive Director; Patrick Lammerding, Deputy Executive Director, Planning and Development; Lanna Aguilera, Senior

Procurement Manager (via teleconference)

Authority Counsel: Terence Boga, Esq.,

Richards, Watson & Gershon

Kevin Fauvell, HPTJV (via teleconference); Wesley Hough, Director, Public Resources

Advisory Group (via teleconference);

Robert DeMichiel, Managing Director, Citigroup Global Markets Inc., Municipal Securities Division, Head of Airport Aviation Finance (via teleconference)

2. Approval of Agenda

**Motion** Commissioner Talamantes moved approval of

the agenda; seconded by Commissioner Najarian.

**Motion Approved** The motion was approved (3–0).

**3. Public Comment** There were no public comments.

4. Approval of Minutes

a. October 31, 2023 Commissioner Najarian moved approval of the

Committee minutes of the October 31, 2023 special meeting, seconded by Commissioner Talamantes. There being no objection, the motion was approved

(3-0).

### 5. Items for Approval

a. Amendment to Airport Use Agreement and Replacement Airport Use Agreement Staff sought a recommendation from the Executive Committee to the Commission for the following:

- Approval of the proposed form of an Amendment to Airport Use Agreement ("AUA Amendment").
- Approval of the proposed form of a replacement Airport Use Agreement ("Replacement AUA"); and
- 3. Authorization for the Executive Director to execute the AUA Amendment and the Replacement AUA with participating airlines.

Motion

Commissioner Talamantes moved approval; seconded by Commissioned Najarian.

**Motion Approved** 

There being no objection, the motion was approved (3-0).

b. Amendment to Airport Use Agreement and Replacement Airport Use Agreement Staff sought a recommendation from the Executive Committee to the Commission to approve issuance of a proposed Task Order 3 to Holder, Pankow, TEC, A Joint Venture, in the amount of \$19,280,948 to fund the following items related to the construction of the Replacement Passenger Terminal Project.

**Motion** 

Commissioner Najarian moved approval; seconded by Commissioned Talamantes.

**Motion Approved** 

There being no objection, the motion was approved (3-0).

### 6. Items for Discussion

a. Commissioner Code of Conduct

The Committee discussed and gave direction to staff on a draft Code of Conduct to formally establish policies on appropriate conduct by Commissioners with the media and at Authority meetings.

b. Change to the Posting of Information Items

The Committee discussed the change regarding the posting of monthly recurring information which has been included in the Commission agenda Consent Calendar. The monthly recurring information discussed was the passenger and cargo, ground transportation and parking revenue statistics.

### 7. Items for Information

a. Committee Pending Items

The Committee discussed future pending items that will come to the Committee for review.

8. Adjournment

There being no further business, the meeting was adjourned at 9:50 a.m.

### MINUTES OF THE REGULAR MEETING OF THE OPERATIONS AND DEVELOPMENT COMMITTEE BURBANK-GLENDALE-PASADENA AIRPORT AUTHORITY

### **MONDAY, DECEMBER 18, 2023**

A regular meeting of the Operations and Development Committee was called to order this date in the Airport Skyroom, 2627 N. Hollywood Way, Burbank, California, at 8:34 a.m., by Commissioner Devine.

1. ROLL CALL

**Present:** Commissioners Devine and Talamantes

Absent: Commissioner Hampton

Also Present: John Hatanaka, Senior Deputy Executive Director;

Tom Lenahan, Fire Chief, Airport Fire Department; Stephanie Gunawan-Piraner, Director, Engineering

and Planning

2. Approval of Agenda

Motion Commissioner Talamantes moved approval

of the agenda; seconded by Commissioner

Devine.

**Motion Approved** The agenda was approved (2-0, 1 absent).

**3. Public Comment** There were no public comments.

4. Approval of Minutes

a. October 16, 2023 A draft copy of the October 16, 2023, Committee

meeting minutes was included in the agenda

packet for review and approval.

Motion Commissioner Talamantes moved approval of the

minutes; seconded by Commissioner Devine.

Motion Approved There being no objection, the motion was

approved (2-0, 1 absent).

### 5. Items for Approval

a. Service Agreement with The Regents of the University of California, on Behalf of the UCLA Center for Prehospital Care for EMT Continuing Education and Quality Improvement Care

Staff sought a recommendation from the Operations and Development Committee to the Commission to approve a Service Agreement with The Regents of the University of California, on behalf of the UCLA Center for Prehospital Care ("UCLA") for emergency medical technician continuing education and quality improvement care. The Agreement is for a one-year term at a cost of \$26,944.47 effective January 1, 2024.

Previously the Commission approved a contract with UCLA for these services for a three-year period from October 1, 2018 through September 30, 2021. That contract was extended to September 30, 2023, pursuant to an amendment approved by the Commission on September 20, 2021. Due to the need to continue this education program, subject to the Committee's recommendation, this item was also placed on the Commission agenda for its consideration immediately following the Committee's meeting.

Motion

Commissioner Talamantes moved approval; seconded by Commissioner Devine.

**Motion Approved** 

There being no objection, the motion was approved (2-0, 1 absent).

b. Second Extension Option
Airfield Lighting System
Professional Services Agreement
Royal Electric Company

Staff sought a recommendation from the Operations and Development Committee to the Commission to authorize the exercise of the second of two one-year extension options for the Airfield Lighting System Professional Services Agreement with Vellutini Corporation dba Royal Electric Company.

Motion

Commissioner Talamantes moved approval; seconded by Commissioner Devine.

**Motion Approved** 

There being no objection, the motion was approved (2-0, 1 absent).

c. Award of Contract
On-Call Architectural and
Engineering Services

Staff sought a recommendation from the Operations and Development Committee to the Commission to award a Professional Services Agreement ("Agreement") to HNTB Corporation for on-call architectural and engineering services for a not-to-exceed amount of \$375,000. The proposed Agreement will have a three-year term with two one-year extension options available to the Authority.

Motion

Commissioner Talamantes moved approval; seconded by Commissioner Devine.

**Motion Approved** 

There being no objection, the motion was approved (2-0, 1 absent).

6. Items for Information

a. Committee Pending Items

Staff presented pending items to the Committee members.

7. Adjournment

There being no further business to discuss, the meeting was adjourned at 8:53 a.m.

### MINUTES OF THE REGULAR MEETING OF THE LEGAL, GOVERNMENT AND ENVIRONMENTAL AFFAIRS COMMITTEE BURBANK-GLENDALE-PASADENA AIRPORT AUTHORITY

### **DECEMBER 18, 2023**

A regular meeting of the Legal, Government and Environmental Affairs Committee was called to order on this date in the Burbank Room, 2627 N. Hollywood Way, Burbank, California, at 8:30 a.m., by Commissioner Gabel-Luddy.

1. ROLL CALL

Present: Commissioners Gabel-Luddy, Najarian, and

Williams (Arrived at 8:45 a.m.)

Absent: None

Also Present: Frank Miller, Executive Director;

Scott Kimball, Deputy Executive Director, Operations, Business and SMS; Aaron Galinis, Senior Airport Planner; Patrick Lammerding, Deputy Executive Director, Planning and Development

Eugene Reidel, Vice President, Harris Miller Miller

and Hanson

2. Approval of Agenda Commissioner Najarian moved approval of the agenda;

seconded by Commissioner Gabel-Luddy. The agenda

was approved (2-0, 1 absent).

**3. Public Comment** There were no public comments.

4. Approval of Minutes

a. October 16, 2023 Commissioner Najarian moved approval

of the October 16, 2023, Committee meeting minutes; seconded by Commissioner Gabel-Luddy.

There being no objection, the motion was

approved (2-0, 1 absent).

5. Items for Approval

a. Art in Public Places - Regional Intermodal Transportation
Center Artwork Reproduction and Installation Services

Staff sought a recommendation from the Legal, Government and Environmental Affairs Committee to the Commission approving the Regional Intermodal Transportation Center ("RITC") Artwork Reproduction and Installation Services Agreement with Advanced Sign and Banner for the reproduction and installation

of approved artwork at the RITC.

**Motion** 

Commissioner Najarian moved approval; seconded by Commissioner Gabel-Luddy.

**Motion Approved** 

There being no objection, the motion was

approved (2-0, 1 absent).

b. Award of Contract
Airport Noise Compatibility
(Part 150) Study Consultant

Staff sought a recommendation from the Legal, Government and Environmental Affairs Committee to the Commission that it award a Professional Services Agreement in the amount of \$1,981,871 to Harris Miller Miller and Hanson for the preparation of an Airport Noise Compatibility Study pursuant to Code of Federal Regulations Title 14, Part 150 ("Part 150").

Motion

Commissioner Najarian moved approval; seconded by Commissioner Williams.

**Motion Approved** 

There being no objection, the motion was

approved (3-0).

6. Items for Information

a. Committee Pending Items

Staff presented pending items to the Committee

members.

7. Adjournment

There being no further business, the meeting was

adjourned at 8:53 a.m.

### MINUTES OF THE REGULAR MEETING OF THE FINANCE AND ADMINISTRATION COMMITTEE BURBANK-GLENDALE-PASADENA AIRPORT AUTHORITY

### **MONDAY, DECEMBER 18, 2023**

A regular meeting of the Finance and Administration Committee was called to order on this date in the Airport Skyroom, 2627 N. Hollywood Way, Burbank, California, at 11:24 a.m., by Commissioner Wilson.

1. ROLL CALL

**Present:** Commissioners Wilson, Quintero (arrived 11:30 a.m.), Ovrom

Absent: None

Also Present: Staff: Frank Miller, Executive Director; John Hatanaka,

Senior Deputy Executive Director; Kathy David, Deputy Executive Director, Finance and Administration; David Kwon,

Director, Financial Services

Also Present:

James A. Wilkinson, Director, Columbia Threadneedle Investments (via teleconference); John Dempsey, Senior Portfolio Manager, Columbia Threadneedle Investments (via

teleconference)

Mr. Geoff Wheeler, Ricondo & Associates

Mr. Louis Choi, Public Resources Advisory Group

2. Staff Announcement: AB 23 The Senior Deputy Executive Director announced that, as a

result of the convening of this meeting of the Finance and Administration Committee, each Committee member in attendance is entitled to receive and shall be provided \$200.

**3. Approval of Agenda** The agenda was approved as presented.

**Motion** Commissioner Ovrom moved approval; seconded by

Commissioner Wilson.

**Motion Approved** The motion was approved (2–0, 1 absent).

**4. Public Comment** There were no public comments.

5. Approval of Minutes

**a. November 13, 2023** A draft copy of the minutes of the meeting of November 13,

2023, were included in the agenda packet for review and

approval.

**Motion** Commissioner Ovrom moved approval of the minutes;

seconded by Commissioner Wilson.

**Motion Approved** The minutes were unanimously approved (3–0).

Staff requested that Item No. 8.a. be taken out of order; the Committee agreed with this request.

### 8. Items for Information

a. CMIA Quarterly Investment Review - July 1, 2023 – September 30, 2023 Staff introduced James Wilkinson of Columbia Threadneedle Investments, the Authority's investment advisor, who participated via teleconference.

Mr. Wilkinson and his colleague, John Dempsey, also participating via teleconference, presented a quarterly update on the status of the Authority's Operating and Passenger Facility Charge Investment portfolios ended September 30, 2023.

### 6. Treasurer's Report

a. August 2023 A copy of the August 2023 Treasurer's Report was included

in the agenda packet for the Committee's review.

**b. September 2023** A copy of the September 2023 Treasurer's Report was

included in the agenda packet for the Committee's review.

Motion Commissioner Ovrom moved approval to recommend that

the Commission note and file these reports; seconded by

Commissioner Quintero.

**Motion approved** The motion was approved (3–0).

### 7. Items for Discussion

a. Replacement Passenger Terminal Plan of Finance Update Staff provided a status update on additional forecast information based on updated analysis for the Replacement Passenger Terminal Project.

### 8. Items for Information (continued)

**b. Committee Pending Items** Staff updated the Committee on upcoming agenda items.

Commissioner Ovrom voiced his concern regarding the Passenger statistics report which was previously presented at the monthly Commission meetings but has now been discontinued, and is now only posted on the website. He would like this report to be presented to the Finance Committee.

Staff will present a report to the Committee on a quarterly basis.

9. Adjournment

There being no further business to discuss, the meeting was adjourned at 12:16 p.m.

### MINUTES OF THE SPECIAL MEETING OF THE BURBANK-GLENDALE-PASADENA AIRPORT AUTHORITY

### **TUESDAY, JANUARY 16, 2024**

A special meeting of the Burbank-Glendale-Pasadena Airport Authority was called to order this date in the Airport Skyroom, 2627 N. Hollywood Way, Burbank, California, at 9:08 a.m., by President Williams.

### 1. ROLL CALL

**Present:** Commissioners Williams, Najarian,

Talamantes, Hampton, Devine, Gabel-Luddy,

Ovrom, Wilson, Quintero

Absent: None

Also Present: Staff: Frank Miller, Executive Director;

John Hatanaka, Senior Deputy Executive Director; Edward B. Skvarna, Chief of Police/ Director of Public Safety; Scott Kimball, Deputy Executive Director, Operations,

Business and SMS; Nerissa Sugars, Director, Communications and Air Service; Aaron

Galinis, Senior Airport Planner

2. PLEDGE OF ALLEGIANCE Commissioner Wilson led the Pledge of

Allegiance.

**3. APPROVAL OF AGENDA**The agenda was approved as presented.

MOTION Commissioner Ovrom moved approval of the

agenda; seconded by Commissioner Wilson.

**MOTION APPROVED** The motion was approved (9–0).

AYES: Williams, Najarian, Talamantes,

Hampton, Devine, Gabel-Luddy,

Ovrom, Wilson, Quintero

NOES: None

### 4. PUBLIC COMMENT

(Public comment will be limited to a total of 20 minutes at the beginning of the meeting and will continue at the conclusion of the meeting, if necessary. Comments are limited to 3 minutes each, and the Authority President may limit this time if reasonable under the circumstances.)

- 1) Buz Wolf, Studio City; 2) Jane Goe, Studio City; 3) Cynthia Bain, Studio City;
- 4) Chris Murray, North Hollywood; 5) Carol Cues, North Hollywood; 6) Michelle Allen,

Studio City; 7) Justin, Studio City; 8) Kim, Studio City; 9) Tom Materna, Sherman Oaks; 10) Lisa, Sherman Oaks; 11) Bob Brayman, Sherman Oaks; 12) Magda, Studio City; 13) Julia Brickland, Studio City; 14) Jessica Poter, North Hollywood; 15) Ada Gorn, Studio City; 16) Jim Prater, Studio City; 17) Lauri Richenburg, Studio City; 18) Jason Whitton, Burbank; 19) David Kimball, Studio City; 20) Marjorie Coster, Studio City 21) Victoria Bullock, Studio City; 22) Rodney Kemerer, Los Angeles; 23) Brea Brummels, Studio City; 24) Rick Stagen, Studio City; 25) Donna Materna, Sherman Oaks

### 5. CONSENT CALENDAR

(Includes Minutes. Items on the Consent Calendar are generally routine in nature and may be acted upon by one motion unless removed for separate consideration.)

- a. Committee Minutes (For Note and File)
  - 1) Operations and Development Committee
    - (i) October 16, 2023 Approved minutes of the October 16, 2023,

Executive Committee special meeting were included in the agenda packet for information

purposes.

- 2) Legal, Government and Environmental Affairs Committee
  - (i) October 16, 2023 Approved minutes of the October 16, 2023,

Legal, Government and Environmental Affairs Committee were included in the agenda

packet for information purposes.

3) Finance and Administration Committee

(i) November 13, 2023 Approved minutes of the November 13, 2023,

Finance and Administration Committee were included in the agenda packet for information

purposes.

- b. Commission Minutes (For Approval)
  - 1) December 18, 2023 A copy of the draft minutes of the December

18, 2023, Commission meeting were included in the agenda packet for review and approval.

- c. Treasurer's Report
  - 1) August 2023 At its meeting on December 18, 2023, the
  - Finance and Administration Committee
    2) September 2023 reviewed the July 2023 Treasurer's Report
    and the September 2023 Treasurer's Report

and voted unanimously (3–0) to accept the reports and recommend to the Commission

for note and file.

MINUTES\COMMISSION\12-18-2023

d. Second Extension Option
Airfield Lighting System
Professional Services Agreement
Royal Electric Company

At its meeting on December 18, 2023, the Operations and Development Committee voted (2–0, 1 absent) to recommend that the Commission authorize the exercise of the second of two one-year extension options for the Airfield Lighting System Professional Services Agreement with Vellutini Corporation dba Royal Electric Company.

In January 2021, the Commission awarded a two-year contract which included monthly testing and inspection services of the airfield lighting system for \$43,300 annually with an allowable 3% increase for each extension year. The Agreement also includes rates for on-call repair and emergency services, if needed. The current extension option and the Agreement are currently set to expire on January 31, 2024.

e. Award of Contract Airport Noise Compatibility (Part 150) Study Consultant Commissioner Wilson requested this item be discussed under Item No.8 Items Pulled from Consent Calendar.

f. Comment Letter on Draft Environmental Assessment for Proposed Hollywood Burbank Commissioner Ovrom requested this item be discussed under Item No.8 Items Pulled from Consent Calendar.

Commissioner Ovrom requested a correction on Item 5.b.1) Commission Minutes of December 18, 2023, to reflect that he had not voted on the Exterior Plaza artist selection of Item 6 a

**MOTION** 

Commissioner Quintero moved approval of the

Consent Calendar; seconded by

Commissioner Hampton.

**MOTION APPROVED** 

The motion was approved (9–0).

AYES: Williams, Najarian, Talamantes, Ovrom, Hampton, Devine, Gabel-

Luddy, Wilson, Quintero

NOES: None

Commissioner Williams moved that Item 5.f. would be taken out of order. Commissioner Ovrom moved approval; seconded by Commissioner Talamantes.

### 8. ITEMS PULLED FROM CONSENT CALENDAR

5.f. Comment Letter on Draft
Environmental Assessment for
Proposed Hollywood Burbank
Airport Departure Procedure
Amendments

**MOTION** 

**MOTION APPROVED** 

Staff presented for Commission approval a comment letter addressed to the Federal Aviation Administration ("FAA") to be signed by President Williams regarding the Draft Environmental Assessment for proposed Hollywood Burbank Airport departure procedure amendments. The letter reiterated the Commission's longstanding recommendation that, to the extent possible consistent with public safety, the FAA reinstate the historical flight procedures and flight patterns for aircraft operators at the Airport.

After discussion, Staff was directed to make certain revisions to the letter prior to it being signed by President Williams.

Commissioner Najarian moved approval provided revisions are made; seconded by Commissioner Talamantes.

AYES: Williams, Najarian, Talamantes, Hampton, Devine, Gabel-Luddy, Ovrom, Wilson, Quintero

NOES: None

### 6. ITEMS FOR COMMISSION INFORMATION

a. ACI-NA MARKETING AND COMMUNICATION AWARDS

Staff presented to the Commission the results of the Airports Council International – North America ("ACI-NA") Excellence in Airport Marketing, Communications and Customer Experience Awards. Hollywood Burbank Airport won two awards at this annual event which was held in Atlanta, Georgia in November 2023.

The two categories in which the Airport won were "Overall Marketing Program (Medium Sized Airports)" and "Partnership With Carriers."

b. FY 2013 Economic Benefit Study

At the request of the Commission, Staff provided information on the FY 2013 Economic Benefit Study. Staff answered questions from the Commission and recommended that consideration for a future study should occur after the major contracts for the Replacement Passenger Terminal have

MINUTES\COMMISSION\12-18-2023

been completed at the end of the fiscal year. The Commission agreed with this suggestion.

### 7. CLOSED SESSION

The meeting convened to Closed Session at

10:28 a.m.

a. CONFERENCE WITH LEGAL COUNSEL – EXISTING LITIGATION (California Government Code Section 54956.9(d)(1))

Name of Case: City of Los Angeles v. FAA et. al. (Case No. 21-71170)(9th Cir.

2021)

Meeting Reconvened to Open

Session

The meeting was reconvened to open session

at 10:45 a.m. with all 9 Commissioners

present.

Closed Session Report There was nothing to report from Closed

Session.

### 8. ITEMS PULLED FROM CONSENT CALENDAR

5.e. Award of Contract
Airport Noise Compatibility
(Part 150) Study Consultant

At its meeting on December 18, 2023, the Legal, Government and Environmental Affairs

Committee voted (2–0, 1 absent) to recommend that the Commission award a Professional Services Agreement to Harris Miller Miller Hanson in the amount of

\$1,981,871 for the preparation of an Airport Noise Compatibility Study pursuant to Code of

Federal Regulations Title 14, 150.

**MOTION** Commissioner Ovrom moved approval;

seconded by Commissioner Hampton.

**MOTION APPROVED** The motion was approved (9–0).

AYES: Williams, Najarian, Talamantes,

Hampton, Devine, Gabel-Luddy,

Ovrom, Wilson, Quintero

NOES: None

9. EXECUTIVE DIRECTOR COMMENTS

The Executive Director had no comments.

10.	COMMISSIONER COMMENTS (Commissioners may make a brief announcement, make a brief report on their activities, and	Commissioner Wilson requested clarification on procedures for pulling items for discussion from the Consent Calendar.
	request an agenda item for a future meeting.)	Commissioner Williams and Staff briefly discussed the closure of the municipal bond department at Citigroup and its effect on business at Hollywood Burbank Airport, in particular with the Replacement Passenger Terminal Project.
11.	PUBLIC COMMENT	There were no public comments.
12.	ADJOURNMENT	The meeting was adjourned at 11:55 a.m.
	Felicia Williams, President	Jess Talamantes, Secretary
	Date	Date



February 5, 2024

Burbank-Glendale-Pasadena Airport Authority 2627 Hollywood Way Burbank, CA 91505

Dear Commissioners:

The attached report, covering the month of October 2023, fulfills the legal requirements of the California Code and our Investment Policy. Based on projected income and expenses, as well as investment liquidity, there will be sufficient funds available to meet the needs of the Airport Authority for the six month period following the date of the attached report.

Sincerely,

[To be signed]

Tyron Hampton Treasurer

Attachments

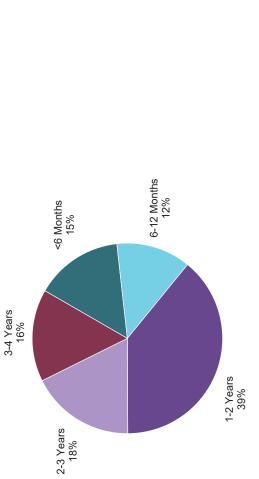


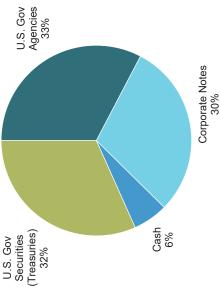
# Operating Portfolio investment guidelines conformance As of October 31, 2023

	Legal max maturity	Actual max maturity	Policy maximum	Policy actual
U.S. Gov Agencies	5 Years	3.12 Years	%02	33%
Corporate Notes	5 Years	3.96 Years	30%	30%
LAIF	N/A	A/N	\$20mil	N/A
Bankers Acceptance	6 Months	A/N	15%	A/A
Negotiable Certificates of Deposit	5 Years	A/N	15%	N/A
Non-Negotiable Certificates of Deposit	5 Years	A/N	15%	A/A
Commercial Paper	270 Days	A/N	15%	N/A
Repurchase Agreements	1 Year	A/N	10%	A/A
Money Market Fund	N/A	A/N	15%	%9
U.S. Gov Securities (Treasuries)	5 Years	3.67 Years	No limit	32%

### Sector allocation

Maturity distribution





Source: Aladdin

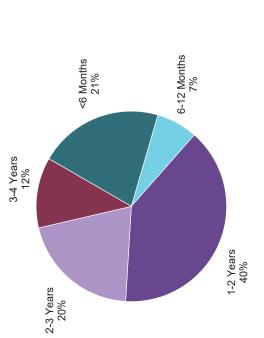
There is no guarantee that the investment objective will be achieved or that return expectations will be met.



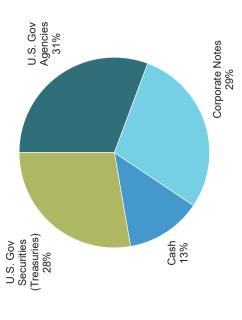
## PFC Portfolio investment guidelines conformance As of October 31, 2023

	Legal max maturity	Actual max maturity	Policy maximum	Policy actual
U.S. Gov Agencies	5 Years	3.12 Years	%02	31%
Corporate Notes	5 Years	3.96 Years	30%	29%
LAIF	N/A	A/N	\$20mil	N/A
Bankers Acceptance	6 Months	A/N	15%	N/A
Negotiable Certificates of Deposit	5 Years	A/N	15%	N/A
Non-Negotiable Certificates of Deposit	5 Years	A/N	15%	N/A
Commercial Paper	270 Days	N/A	15%	N/A
Repurchase Agreements	1 Year	A/N	10%	N/A
Money Market Fund	N/A	N/A	15%	13%
U.S. Gov Securities (Treasuries)	5 Years	3.67 Years	No limit	28%

## Maturity distribution



### Sector allocation



Source: Aladdin The investment objective will be achieved or that return expectations will be met.

		<u>α</u>	urbank-Gle	ndale-Pa	sadena Air itatement c As of	asadena Airport Authority Statement of Investments As of 10/31/23	Burbank-Glendale-Pasadena Airport Authority - Operating Account Statement of Investments As of 10/31/23	g Account					
Purchase	e Type of Investment	GISID	Courson	Maturity I	Eff Mat.	Par	Purchase	Market	Market	Unrealized Gain/I oss	MTX	Days to	% Mkt
10/31/23	Dreyfus Treasury	BAX9MM47	0.000	10/31/23	10/31/23 \$	528	\$ 13,520,528	100.00	1,	φ	5.49%	0	5.53%
02/24/22	3M Co	88579YBE0	1.710	02/14/24	11/14/23	1,625,000	1,628,055	100.01	1,625,099	(2,956)	6.08%	14	%99.0
03/03/22	Truist Financial Corp	89788MAF9	2.285	06/09/25	01/31/24	2,100,000	2,089,173	97.64	2,050,543	(38,630)	7.45%	92	0.84%
03/16/20	Treasury Note	9128285P1	2.875	11/30/23	11/30/23	3,200,000	3,479,090	99.79	3,193,125	(285,965)	5.44%	30	1.31%
01/11/23	Bank of America Corp	06051GLA5	4.830	07/22/26	01/22/24	2,300,000	2,271,572	97.39	2,240,069	(31,503)	%69.9	83	0.92%
03/20/19	Citibank NA	17325FAS7	3.650	01/23/24	01/23/24	2,250,000	2,321,258	99.49	2,238,500	(82,758)	2.87%	84	0.92%
01/25/23	JP Morgan Chase & CO	46647PBW5	1.040	02/04/27	02/04/24	2,625,000	2,344,402	88.88	2,333,013	(11,389)	6.31%	96	0.95%
03/26/21	IBM Corp	459200HU8	3.625	02/12/24	02/12/24	1,750,000	1,882,594	99.37	1,738,981	(143,613)	2.86%	104	0.71%
12/10/21	Treasury Note	91282CBM2	0.130	02/15/24	02/15/24	5,500,000	5,355,021	98.48	5,416,641	61,620	5.42%	107	2.22%
06/27/23	FHLB	3130ARHG9	2.130	02/28/24	02/28/24	3,850,000	3,766,506	98.90	3,807,738	41,232	5.54%	120	1.56%
04/10/21	Metlife Inc	59156RBH0	3.600	04/10/24	04/10/24	1,750,000	1,897,945	98.98	1,732,140	(165,805)	2.96%	162	0.71%
06/22/20	Comcast Corporation	20030NCR0	3.700	04/15/24	04/15/24	1,800,000	1,972,081	99.10	1,783,805	(188,276)	5.72%	167	0.73%
12/23/22	Morgan Stanley	61747YEX9	6.140	10/16/26	04/18/24	2,300,000	2,354,302	99.74	2,293,973	(60,329)	6.57%	170	0.94%
03/16/21	Bank Of New York Mellon Corp	06406HCV9	3.400	05/15/24	05/15/24	2,000,000	2,144,538	98.62	1,972,466	(172,072)	6.03%	197	0.81%
01/18/22	Target Corporation	87612EBD7	3.500	07/01/24	07/01/24	1,750,000	1,831,278	98.57	1,725,015	(106,263)	2.70%	244	0.71%
11/03/20	Bristol-Myers Squibb Co	110122CM8	2.900	07/26/24	07/26/24	1,900,000	2,025,714	97.99	1,861,733	(163,981)	5.73%	269	0.76%
10/31/19	Honeywell International Inc	438516BW5	2.300	08/15/24	08/15/24	1,600,000	1,646,699	97.40	1,558,321	(88,378)	5.72%	289	0.64%
06/30/21	Treasury Note	9128282U3	1.875	08/31/24	08/31/24	13,000,000	13,567,227	97.07	12,619,648	(947,579)	5.52%	305	5.16%
05/20/21	United Parcel Service	911312BT2	2.200	09/01/24	09/01/24	1,571,000	1,637,949	97.13	1,525,902	(112,047)	2.77%	306	0.62%
06/20/23	FFCB	3133EPDE2	5.380	09/09/24	09/09/24	6,500,000	6,511,850	99.84	6,489,785	(22,065)	2.56%	314	2.65%
02/12/20	PNC Funding Corp	69353REF1	3.300	10/30/24	10/30/24	2,000,000	2,150,631	97.40	1,947,971	(202,660)	6.02%	365	0.80%
01/27/22	FHLB	3130A3GE8	2.750	12/13/24	12/13/24	2,200,000	2,281,046	97.16	2,137,428	(143,618)	5.41%	409	0.87%
01/27/22	Treasury Note	91282CDN8	1.000	12/15/24	12/15/24	2,000,000	1,977,266	95.25	1,905,078	(72,188)	5.41%	411	0.78%
06/25/20	Wisconsin Electric Power Company	976656CL0	2.050	12/15/24	12/15/24	1,450,000	1,518,887	95.98	1,391,638	(127,249)	2.80%	411	0.57%
01/06/22	FFCB	3133ENKS8	1.130	01/06/25	01/06/25	1,540,000	1,536,535	95.16	1,465,523	(71,012)	5.41%	433	%09.0
12/10/21	Federal National Mortgage Assoc	3135G0X24	1.630	01/07/25	01/07/25	1,500,000	1,527,600	95.74	1,436,054	(91,546)	5.39%	434	0.59%
05/11/22	Apple Inc	037833DF4	2.750	01/13/25	01/13/25	1,700,000	1,691,920	96.97	1,648,411	(43,509)	2.39%	440	%29.0
03/29/21	US Bank NA/Cincinnati	90331HPL1	2.050	01/21/25	01/21/25	2,000,000	2,069,895	95.19	1,903,828	(166,067)	6.19%	448	0.78%
09/15/22	Merck & Co Inc	58933YAR6	2.750	02/10/25	02/10/25	1,825,000	1,770,464	96.73	1,765,346	(5,118)	5.43%	468	0.72%
10/01/20	FHLMC Reference Note	3137EAEP0	1.500	02/12/25	02/12/25	7,000,000	7,082,816	95.33	6,673,450	(409,366)	5.31%	470	2.73%
03/04/22	FFCB	3133ENPY0	1.750	02/25/25	02/25/25	1,750,000	1,753,833	95.43	1,670,024	(83,809)	2.39%	483	0.68%
12/22/20	Exxon Mobil Corp	30231GAF9	2.709	03/06/25	03/06/25	1,825,000	1,939,204	96.45	1,760,290	(178,914)	5.47%	492	0.72%
08/05/20	FHLB	3130A4CH3	2.380	03/14/25	03/14/25	250,000	273,060	96.04	240,104	(32,956)	5.41%	200	0.10%
08/02/20	Ace InA Holdings Inc	00440EAS6	3.150	03/15/25	03/15/25	1,875,000	2,048,908	96.50	1,809,327	(239,581)	5.84%	501	0.74%
05/12/20	Intel Corp	458140BP4	3.400	03/25/25	03/25/25	1,000,000	1,106,180	97.00	970,005	(136,175)	2.66%	511	0.40%
09/30/21	Treasury Note	912828ZF0	0.050	03/31/25	03/31/25	2,300,000	2,287,242	93.55	2,151,668	(135,574)	5.29%	517	0.88%

Purchase Date	e Type of Investment	CUSIP	Coupon	Maturity Date	Eff Mat. Date	Par Value	Purchase Cost	Market Price	Market Value	Unrealized Gain/Loss	- M	Days to Eff. Mat.	% Mkt Value
05/05/20	Florida Power & Light Company	341081FZ5	2.850	04/01/25	04/01/25	1,000,000	1,086,930	96.18	961,792	(125,138)	2.69%	518	0.39%
02/12/21	General Dynamics Corporation	369550BK3	3.250	04/01/25	04/01/25	250,000	274,895	96.88	242,188	(32,707)	2.57%	518	0.10%
09/28/20	Federal Home Loan Banks	3130AJHU6	0.500	04/14/25	04/14/25	7,000,000	7,032,434	93.33	6,532,817	(499,617)	5.34%	531	2.67%
05/04/22	Home Depot Inc	437076CM2	2.700	04/15/25	04/15/25	1,800,000	1,770,312	96.22	1,731,931	(38,381)	5.44%	532	0.71%
12/01/21	FNMA	3135G03U5	0.630	04/22/25	04/22/25	9,500,000	9,317,379	93.50	8,882,881	(434,498)	5.26%	539	3.63%
06/06/22	Caterpillar Financial Services	14913R2V8	3.400	05/13/25	05/13/25	1,800,000	1,801,335	96.90	1,744,247	(57,088)	5.53%	260	0.71%
05/11/21	General Dynamics Corporation	369550BG2	3.500	05/15/25	05/15/25	1,400,000	1,514,257	90.76	1,358,790	(155,467)	5.52%	295	0.56%
02/10/22	Qualcomm Incorporated	747525AF0	3.450	05/20/25	05/20/25	1,700,000	1,751,887	96.88	1,646,995	(104,892)	2.57%	292	%29.0
12/15/21	Pfizer Inc	717081EX7	0.800	05/28/25	05/28/25	2,000,000	1,956,882	93.00	1,860,077	(96,805)	2.50%	275	0.76%
06/15/22	Cisco Systems Inc	17275RAW2	3.500	06/15/25	06/15/25	1,400,000	1,388,338	96.98	1,357,708	(30,630)	5.47%	593	0.56%
08/02/20	Treasury Note	912828ZW3	0.250	06/30/25	06/30/25	10,000,000	9,874,566	92.23	9,223,438	(651,128)	5.18%	809	3.77%
09/30/22	Treasury Note	91282CEY3	3.000	07/15/25	07/15/25	5,000,000	4,843,262	96.49	4,824,414	(18,848)	5.17%	623	1.97%
11/19/20	Intel Corp	458140AS9	3.700	07/29/25	07/29/25	625,000	690,233	96.84	605,258	(84,975)	5.62%	637	0.25%
09/24/20	State Street Corporation	857477AT0	3.550	08/18/25	08/18/25	2,000,000	2,225,136	96.07	1,921,391	(303,745)	2.88%	657	0.79%
09/25/20		3135G05X7	0.375	08/25/25	08/25/25	3,500,000	3,493,350	91.82	3,213,633	(279,717)	5.15%	664	1.31%
06/14/22	Burlington Northern Santa Fe LLC	12189LAY7	3.650	09/01/25	09/01/25	1,375,000	1,360,702	96.88	1,332,046	(28,656)	5.46%	671	0.54%
09/08/22	John Deere Capital Corp	24422EWJ4	4.050	09/08/25	09/08/25	1,900,000	1,899,060	97.65	1,855,326	(43,734)	5.40%	829	0.76%
09/29/22	FFCB	3133ENP95	4.250	09/30/25	09/30/25	7,000,000	6,978,380	98.23	6,875,824	(102,556)	5.23%	200	2.81%
11/17/20	FNMA Benchmark Note	3135G06G3	0.500	11/07/25	11/07/25	12,000,000	11,848,980	91.23	10,947,708	(901,272)	5.13%	738	4.48%
06/30/21	Lockheed Martin Corporation	539830BH1	3.550	01/15/26	01/15/26	1,784,000	1,840,277	96.08	1,714,014	(126,263)	5.46%	807	0.70%
01/19/23	_	3130AKQX7	0.700	01/28/26	01/28/26	1,750,000	1,582,610	90.46	1,582,973	363	5.27%	820	0.65%
12/23/22	Treasury Note	91282CBQ3	0.500	02/28/26	02/28/26	10,000,000	9,073,164	90.22	9,021,875	(51,289)	4.99%	851	3.69%
01/19/23	FHLB	3130ALHH0	0.960	03/05/26	03/05/26	3,900,000	3,541,043	90.70	3,537,326	(3,717)	5.23%	856	1.45%
08/30/21	Prudential Financial Inc	74432QCH6	1.500	03/10/26	03/10/26	1,975,000	1,990,956	90.29	1,783,158	(207,798)	2.98%	861	0.73%
02/17/23		3130AUU36	4.130	03/13/26	03/13/26	7,250,000	7,189,318	97.80	7,090,188	(99,130)	5.12%	864	2.90%
05/17/23		540424AS7	3.750	04/01/26	04/01/26	1,500,000	1,470,312	95.62	1,434,305	(36,007)	5.71%	883	0.59%
11/29/21	Sierra Pacific Power	826418BM6	2.600	05/01/26	05/01/26	1,625,000	1,672,301	92.88	1,509,319	(162,982)	2.69%	913	0.62%
09/13/21	FHLB	3130A8XY4	1.880	09/11/26	09/11/26	1,000,000	1,051,761	91.65	916,495	(135,266)	2.05%	1046	0.37%
05/16/23	Public Service Electric And Gas	74456QBR6	2.250	09/15/26	09/15/26	1,225,000	1,140,325	91.46	1,120,353	(19,972)	5.51%	1050	0.46%
03/01/23	Pepsico Inc	713448DN5	2.380	10/06/26	10/06/26	1,100,000	1,012,440	92.61	1,018,672	6,232	5.12%	1071	0.42%
02/09/23	Treasury Note	912828U24	2.000	11/15/26	11/15/26	10,000,000	9,353,945	91.90	9,189,844	(164,101)	4.90%	1111	3.76%
06/28/23	Duke Energy Carolinas	26442CAS3	2.950	12/01/26	12/01/26	1,000,000	944,819	92.91	929,102	(15,717)	5.48%	1127	0.38%
01/13/22	FHLB	3130A9YY1	2.130	12/11/26	12/11/26	3,800,000	3,910,845	91.71	3,485,081	(425,764)	5.04%	1137	1.43%
01/31/23	Treasury Note	912828ZE3	0.630	03/31/27	03/31/27	10,000,000	8,842,265	86.77	8,676,563	(165,702)	4.88%	1247	3.55%
05/11/23	Chevron Corp	166764BX7	2.300	05/11/27	05/11/27	2,000,000	1,844,151	89.45	1,789,009	(55,142)	5.31%	1288	0.73%
03/15/23	Treasury Note	912828ZV5	0.500	06/30/27	06/30/27	10,000,000	8,761,015	85.48	8,547,656	(213,359)	4.87%	1338	3.50%

		Œ	urbank-Gle	ndale-Pa	sadena z statemer. As	Burbank-Glendale-Pasadena Airport Authority - Operating Account Statement of Investments As of 10/31/23	rity - Operatin nts	g Accoun					
Purchase	e Type of		_	Maturity Eff Mat.	Eff Mat.	Par	Purchase Market	Market	Market	Unrealized		Days to % Mkt	% Mkt
Date	Investment	CUSIP	Coupon Date	Date	Date	Value	Cost	Price	Value	Gain/Loss	YTM	YTM Eff. Mat. Value	Value
02/15/23	02/15/23 Unitedhealth Group Inc	91324PDE9	2.950	10/15/27	10/15/27 10/15/27	2,000,000	1,863,019	90.98	1,819,550	(43,469)	5.52%	5.52% 1445	0.74%
		Subtotal				\$ 248,265,528 \$ 245,456,153	\$ 245,456,153	-	\$ 234,887,117	\$ 234,887,117 \$ (10,569,036)	5.40%	581	%20.96
	Local Agency Investment Fund (LAIF)	F)			•	9,744,724	9,744,724	98.63	9,611,297	(133,427)	3.67%	250	3.93%
		Subtotal				\$ 258,010,252 \$ 255,200,877	\$ 255,200,877		\$ 244,498,414	\$ 244,498,414 \$ (10,702,463)	2.03%	268	100.00%
	Operating Bank Balance					'	10,591,534						
		TOTAL					\$ 265,792,411						

											Gain / (Loss)	· \$	 •	, , <del>so</del>
											Purchase Cost			· •
		Prepaid Interest		· <del>S</del>		Gain / (Loss)	· ·	•	 · •		Sale Amount	· •	 •	, ,
Account		Purchase Cost	69	· \$		Purchase Cost	· ·	•			Sale Price			
rity - Operating ities - Sales		Purchase Price				Purchase Price				ELIVERS	Par Value			
na Airport Author urchases - Matur As of 10/31/23	PURCHASES	Par Value			MATURITIES	Par Value				MPTIONS / DE	Sale Date			
Burbank-Glendale-Pasadena Airport Authority - Operating Account Statement of Purchases - Maturities - Sales As of 10/31/23	PUR	Maturity Coupon Date		\$	MA	Maturity Coupon Date			€	SALES / REDEMPTIONS / DELIVERS	Maturity Coupon Date			
Burbank		CUSIP				CUSIP					CUSIP			
		Type of Investment		HASES	,	Type of Investment			RITIES		Type of Investment			
		Purchase Date		TOTAL PURCHASES		Purchase Date			TOTAL MATURITIES		Purchase Date			

Type of			Maturity	Previous	Realized Interest	Interest Paid At	Current	Interest	Amrt/Accrt	Adjusted Total Int.
Investment FIXED INCOME	l ype	Conbon	Date	Accrual	For Period	Purc/Recv	Accrual	Earned	For Period	Earned
Treasury Note	NOTE	2.875	11/30/23	30,918.03	ı	٠	38,710.38	7,792.35	(6,506.85)	1,285.50
Citibank NA	NOTE	3.650	01/23/24	15,512.50		1	22,356.25	6,843.75	(1,508.54)	5,335.21
IBM Corp	NOTE	3.625	02/12/24	8,634.55		1	13,921.01	5,286.46	(3,947.44)	1,339.02
3M Co	NOTE	1.710	02/14/24	12,849.98	1	•	21,148.93	8,298.95	(147.75)	8,151.20
Treasury Note	NOTE	0.130	02/15/24	878.06	•	1	1,457.20	579.14	17,249.95	17,829.09
FHLB	NOTE	2.130	02/28/24	7,499.48	•	,	14,317.19	6,817.71	10,436.81	17,254.52
Metlife Inc	NOTE	3.600	04/10/24	29,925.00	31,500.00	•	3,675.00	5,250.00	(4,306.21)	943.79
Comcast Corporation	NOTE	3.700	04/15/24	30,710.00	33,300.00	,	2,960.00	5,550.00	(3,917.51)	1,632.49
Bank Of New York Mellon Corp	NOTE	3.400	05/15/24	25,688.89	•	•	31,355.56	5,666.67	(4,010.27)	1,656.40
Target Corporation	NOTE	3.500	07/01/24	15,312.50	•	•	20,416.67	5,104.17	(2,754.44)	2,349.73
Bristol-Myers Squibb Co	NOTE	2.900	07/26/24	9,948.61	•	•	14,540.28	4,591.67	(2,860.90)	1,730.77
Honeywell International Inc	NOTE	2.300	08/15/24	4,702.22	•	•	7,768.89	3,066.67	(920.81)	2,145.86
Treasury Note	NOTE	1.875	08/31/24	20,758.93	•	•	41,517.86	20,758.93	(15, 197.95)	5,560.98
United Parcel Service	NOTE	2.200	09/01/24	2,880.17	•	•	5,760.33	2,880.16	(1,779.13)	1,101.03
FFCB	NOTE	5.380	09/09/24	21,350.69	•	•	50,465.28	29,114.59	(811.65)	28,302.94
PNC Funding Corp	NOTE	3.300	10/30/24	27,683.33	33,000.00	1	183.33	5,500.00	(3,534.55)	1,965.45
FHLB	NOTE	2.750	12/13/24	18,150.00	•	1	23,191.67	5,041.67	(2,349.15)	2,692.52
Treasury Note	NOTE	1.000	12/15/24	5,901.64	•	,	7,595.63	1,693.99	669.93	2,363.92
Wisconsin Electric Power Company	NOTE	2.050	12/15/24	8,752.36	•	•	11,229.44	2,477.08	(1,336.93)	1,140.15
FFCB	NOTE	1.130	01/06/25	4,090.63	•	•	5,534.38	1,443.75	02.96	1,540.45
Federal National Mortgage Assoc	NOTE	1.630	01/07/25	5,687.50		1	7,718.75	2,031.25	(750.00)	1,281.25
Apple Inc	NOTE	2.750	01/13/25	10,129.17	•	•	14,025.00	3,895.83	252.50	4,148.33
US Bank NA/Cincinnati	NOTE	2.050	01/21/25	7,972.22	•	1	11,388.89	3,416.67	(1,582.58)	1,834.09
Merck & Co Inc	NOTE	2.750	02/10/25	7,109.90	•	1	11,292.19	4,182.29	1,900.21	6,082.50
FHLMC Reference Note	NOTE	1.500	02/12/25	14,291.67	•	1	23,041.67	8,750.00	(2,042.08)	6,707.92
FFCB	NOTE	1.750	02/25/25	3,062.50	•	1	5,614.58	2,552.08	(107.65)	2,444.43
Exxon Mobil Corp	NOTE	2.709	03/06/25	3,433.28	•	1	7,553.22	4,119.94	(2,315.40)	1,804.54
FHLB	NOTE	2.380	03/14/25	280.38	•	,	775.17	494.79	(417.25)	77.54
Ace InA Holdings Inc	NOTE	3.150	03/15/25	2,625.00	•	•	7,546.88	4,921.88	(3,304.31)	1,617.57
Intel Corp	NOTE	3.400	03/25/25	266.67	•	•	3,400.00	2,833.33	(1,810.58)	1,022.75
Treasury Note	NOTE	0.050	03/31/25	31.42	•	1	1,005.46	974.04	309.70	1,283.74
Florida Power & Light Company	NOTE	2.850	04/01/25	•	•	1	2,375.00	2,375.00	(1,471.36)	903.64
General Dynamics Corporation	NOTE	3.250	04/01/25	•	•	•	80.779	677.08	(502.51)	174.57
Federal Home Loan Banks	NOTE	0.500	04/14/25	16.236.11	17,500.00		1.652.78	2 916 67	(803.36)	0 212 21

					Realized	Interest				Adjusted
Type of	ŀ		Maturity	Previous	Interest	Paid At	Current	Interest	Amrt/Accrt	Total Int.
Home Denot Inc	NOTE NOTE	2 700	<b>Date</b>	22 410 00	24 300 00	rurc/Recv	2 160 00	4 050 00	874 48	4 924 48
FINMA	NOTE	0.630	04/22/25	26,223.96	29,687.50		1,484.38	4,947.92	5,075.00	10,022.92
Caterpillar Financial Services	NOTE	3.400	05/13/25	23,460.00	1	•	28,560.00	5,100.00	(22.84)	5,077.16
General Dynamics Corporation	NOTE	3.500	05/15/25	18,511.11	•	•	22,594.44	4,083.33	(2,327.83)	1,755.50
Qualcomm Incorporated	NOTE	3.450	05/20/25	21,342.08	•	•	26,229.58	4,887.50	(1,297.51)	3,589.99
Pfizer Inc	NOTE	0.800	05/28/25	5,466.67	•	•	6,800.00	1,333.33	1,121.44	2,454.77
Truist Financial Corp	NOTE	2.285	06/09/25	7,330.96	1	٠	18,676.77	11,345.81	461.95	11,807.76
Cisco Systems Inc	NOTE	3.500	06/15/25	14,427.78	1	•	18,511.11	4,083.33	338.12	4,421.45
Treasury Note	NOTE	0.250	06/30/25	6,317.93	1	•	8,423.91	2,105.98	4,249.16	6,355.14
Treasury Note	NOTE	3.000	07/15/25	31,793.48	•	•	44,429.35	12,635.87	5,241.91	17,877.78
Intel Corp	NOTE	3.700	07/29/25	3,982.64	1	•	5,909.72	1,927.08	(1,231.79)	695.29
State Street Corporation	NOTE	3.550	08/18/25	8,480.56			14,397.22	5,916.66	(3,993.26)	1,923.40
FNMA Benchmark Note	NOTE	0.375	08/25/25	1,312.50	1	•	2,406.25	1,093.75	112.90	1,206.65
Burlington Northern Santa Fe LLC	NOTE	3.650	09/01/25	4,182.29	•	1	8,364.58	4,182.29	379.08	4,561.37
John Deere Capital Corp	NOTE	4.050	09/08/25	4,916.25	1		11,328.75	6,412.50	46.39	6,458.89
FFCB	NOTE	4.250	09/30/25	826.39	•	•	25,618.06	24,791.67	606.26	25,397.93
FNMA Benchmark Note	NOTE	0.500	11/07/25	24,000.00	•	•	29,000.00	5,000.00	3,189.17	8,189.17
Lockheed Martin Corporation	NOTE	3.550	01/15/26	13,370.09	•	•	18,647.76	5,277.67	(929.20)	4,298.17
FHLB	NOTE	0.700	01/28/26	2,143.75	•	•	3,164.58	1,020.83	4,615.53	5,636.36
Treasury Note	NOTE	0.500	02/28/26	4,258.24	•	•	8,516.48	4,258.24	27,765.46	32,023.70
FHLB	NOTE	0.960	03/05/26	2,704.00	•	•	5,824.00	3,120.00	9,572.19	12,692.19
Prudential Financial Inc	NOTE	1.500	03/10/26	1,728.13	•	•	4,196.88	2,468.75	(185.28)	2,283.47
FHLB	NOTE	4.130	03/13/26	14,953.13	•	•	39,875.00	24,921.87	1,651.97	26,573.84
Loews Corporation	NOTE	3.750	04/01/26		•	•	4,687.50	4,687.50	873.02	5,560.52
Sierra Pacific Power	NOTE	2.600	05/01/26	17,604.17	21,125.00	•		3,520.83	(841.90)	2,678.93
Bank of America Corp	NOTE	4.830	07/22/26	21,279.03	•	•	30,530.78	9,251.75	728.81	9,980.56
FHLB	NOTE	1.880	09/11/26	1,041.67	•	•	2,604.17	1,562.50	(864.12)	698.38
Public Service Electric And Gas	NOTE	2.250	09/15/26	1,225.00	•	1	3,521.88	2,296.88	2,122.83	4,419.71
Pepsico Inc	NOTE	2.380	10/06/26	12,699.65	13,062.50	1	1,814.24	2,177.09	2,031.55	4,208.64
Morgan Stanley	NOTE	6.140	10/16/26	64,704.75	70,587.00	1	5,882.25	11,764.50	(1,273.91)	10,490.59
Treasury Note	NOTE	2.000	11/15/26	75,543.48	•	•	92,391.30	16,847.82	15,173.30	32,021.12
Duke Energy Carolinas	NOTE	2.950	12/01/26	9,833.33	•	•	12,291.67	2,458.34	1,344.76	3,803.10
FHLB	NOTE	2.130	12/11/26	24,673.61	•	•	31,402.78	6,729.17	(1,881.94)	4,847.23
JP Morgan Chase & CO	NOTE	1.040	02/04/27	4,322.50	1	1	6,597.50	2,275.00	6,078.65	8,353.65
Treasury Note	TLON	0.630	70770							

		Burbank	-Glendale-	Pasadena A	Burbank-Glendale-Pasadena Airport Authority - Operating Account	ity - Operatii	ng Account				
				Earni 10/01/	Earnings Report 10/01/23-10/31/23		,				
					Realized	Interest					Adjusted
Type of		_	Maturity	Previous	Interest	Paid At	Current	Interest	Amrt/Accrt	crt	Total Int.
Investment	Type Coupon	Soupon	Date	Accrual	<b>For Period</b>	Purc/Recv	Accrual	Earned	For Period	po	Earned
Chevron Corp	NOTE	2.300	05/11/27	15,516.67	1	•	18,841.67	3,325.00	3,299.45	9.45	6,624.45
Treasury Note	NOTE	0.500	06/30/27	12,635.87	•	•	16,847.83	4,211.96	25,052.17	2.17	29,264.13
Unitedhealth Group Inc	NOTE	2.950	10/15/27	27,205.56	29,500.00	•	2,622.22	4,916.66	2,527.50	7.50	7,444.16
	Subtotal		<del>59</del>	926,171.39 \$	\$ 303,562.00	· \$	\$1,026,791.04 \$ 404,181.65	\$ 404,181.65	\$ 94,195.54	5.54 \$	\$ 498,377.19
CASH EQUIVALENTS					, , , ,			, , , , , , , , , , , , , , , , , , ,			, , , , , , , , , , , , , , , , , , ,
Dreyfus I reasury			ļ		43,415.16			43,415.16			43,415.16
	Subtotal		₩		\$ 43,415.16	· •	' ∽	\$ 43,415.16	<del>⇔</del>	<del>⇔</del> '	43,415.16
LAIF											
Local Agency Investment Fund				132,608.82	132,608.82	•	30,167.50	30,167.50			30,167.50
	TOTAL		₩	\$1,058,780.21	\$ 479,585.98	\$	\$1,056,958.54	\$ 477,764.31	\$ 94,195.54	5.54 \$	571,959.85

Purchase Date	Type of Investment	CUSIP	Coupon	Maturity Date	Eff Mat. Date	Par Value	Purchase Cost	Market Price	Market Value	Unrealized Gain/Loss	ΜTΥ	Days to Eff. Mat.	% Mkt Value
10/31/23	Dreyfus Trsy Sec CM Investor	09248U718	0.000	10/31/23	10/31/23 \$	7,277,174	\$ 7,277,174	100.00	7,277,174	€	5.49%	0	12.90%
02/24/22	3M Co	88579YBE0	1.710	02/14/24	11/14/23	375,000	375,705	100.01	375,023	(682)	80.9	4	0.66%
02/19/20	Treasury Note	9128285P1	2.875	11/30/23	11/30/23	800,000	856,141	99.79	798,281	(57,860)	5.44%	30	1.42%
01/11/23	Bank of America Corp	06051GLA5	4.830	07/22/26	01/22/24	495,000	490,179	97.39	482,102	(8,077)	%69.9	83	0.85%
03/20/19	Citibank NA	17325FAS7	3.650	01/23/24	01/23/24	550,000	557,000	99.49	547,189	(9,811)	5.87%	84	0.97%
03/03/22	Truist Financial Corp	89788MAF9	2.280	06/09/25	01/31/24	200,000	497,792	97.64	488,224	(8)268)	7.45%	92	0.87%
01/25/23	JP Morgan Chase & CO	46647PBW5	1.040	02/04/27	02/04/24	600,000	533,574	88.88	533,260	(314)	6.31%	96	0.95%
03/26/21	IBM Corp	459200HU8	3.625	02/12/24	02/12/24	410,000	441,862	99.37	407,418	(34,444)	2.86%	104	0.72%
04/30/21	Treasury Note	91282CBM2	0.125	02/15/24	02/15/24	1,750,000	1,737,221	98.48	1,723,477	(13,744)	5.42%	107	3.06%
04/26/21	Metlife Inc	59156RBH0	3.600	04/10/24	04/10/24	425,000	460,084	98.98	420,663	(39,421)	2.96%	162	0.75%
09/25/20	Comcast Corporation	20030NCR0	3.700	04/15/24	04/15/24	425,000	465,452	99.10	421,176	(44,276)	5.72%	167	0.75%
12/23/22	Morgan Stanley	61747YEX9	6.140	10/16/26	04/18/24	525,000	538,418	99.74	523,624	(14,794)	6.57%	170	0.93%
03/16/21	Bank Of New York Mellon Corp	06406HCV9	3.400	05/15/24	05/15/24	475,000	510,244	98.62	468,461	(41,783)	6.03%	197	0.83%
01/18/22	Target Corporation	87612EBD7	3.500	07/01/24	07/01/24	425,000	446,008	98.57	418,932	(27,076)	2.70%	244	0.74%
11/03/20	Bristol-Myers Squibb Co	110122CM8	2.900	07/26/24	07/26/24	450,000	480,768	66.76	440,937	(39,831)	5.73%	269	0.78%
10/31/19	Honeywell International Inc	438516BW5	2.300	08/15/24	08/15/24	390,000	399,138	97.40	379,841	(19,297)	5.72%	289	%29.0
06/30/21	Treasury Note	9128282U3	1.875	08/31/24	08/31/24	1,600,000	1,669,813	97.07	1,553,188	(116,625)	5.52%	305	2.75%
05/20/21	United Parcel Service	911312BT2	2.200	09/01/24	09/01/24	374,000	391,124	97.13	363,264	(27,860)	5.77%	306	0.64%
02/12/20	PNC Funding Corp	69353REF1	3.300	10/30/24	10/30/24	325,000	345,449	97.40	316,545	(28,904)	6.02%	365	0.56%
09/24/20	Wisconsin Electric Power Company	976656CL0	2.050	12/15/24	12/15/24	350,000	368,382	95.98	335,913	(32,469)	2.80%	411	0.60%
01/06/22	FFCB	3133ENKS8	1.130	01/06/25	01/06/25	460,000	458,965	95.16	437,754	(21,211)	5.41%	433	0.78%
12/10/21	Federal National Mortgage Assoc	3135G0X24	1.630	01/07/25	01/07/25	1,750,000	1,782,200	95.74	1,675,396	(106,804)	5.39%	434	2.97%
05/11/22	Apple Inc	037833DF4	2.750	01/13/25	01/13/25	425,000	422,980	26.96	412,103	(10,877)	5.39%	440	0.73%
02/17/22	US Bank NA/Cincinnati	90331HPL1	2.050	01/21/25	01/21/25	475,000	475,751	95.19	452,159	(23,592)	6.19%	448	0.80%
09/15/22	Merck & Co Inc	58933YAR6	2.750	02/10/25	02/10/25	434,000	421,031	96.73	419,814	(1,217)	5.43%	468	0.74%
01/06/22	FHLMC Reference Note	3137EAEP0	1.500	02/12/25	02/12/25	1,750,000	1,765,705	95.33	1,668,362	(97,343)	5.31%	470	2.96%
03/04/22	FFCB	3133ENPY0	1.750	02/25/25	02/25/25	1,250,000	1,252,738	95.43	1,192,875	(59,863)	5.39%	483	2.11%
12/22/20	Exxon Mobil Corp	30231GAF9	2.709	03/06/25	03/06/25	450,000	474,519	96.45	434,044	(40,475)	5.47%	492	0.77%
11/03/20	Ace InA Holdings Inc	00440EAS6	3.150	03/15/25	03/15/25	435,000	474,791	96.50	419,764	(55,027)	5.84%	501	0.74%
09/30/21	Treasury Note	912828ZF0	0.050	03/31/25	03/31/25	1,600,000	1,591,125	93.55	1,496,813	(94,312)	5.29%	517	2.65%
02/12/21	General Dynamics Corporation	369550BK3	3.250	04/01/25	04/01/25	50,000	54,979	96.88	48,438	(6,541)	2.57%	518	0.09%
09/28/20	Federal Home Loan Banks	3130AJHU6	0.500	04/14/25	04/14/25	1,450,000	1,453,984	93.33	1,353,226	(100,758)	5.34%	531	2.40%
05/04/22	Home Depot Inc	437076CM2	2.700	04/15/25	04/15/25	425,000	418,714	96.22	408,928	(9,786)	5.44%	532	0.73%
12/01/21	FNMA	3135G03U5	0.630	04/22/25	04/22/25	1,225,000	1,190,032	93.50	1,145,424	(44,608)	5.26%	539	2.03%
06/06/22	Caterpillar Financial Services	14913R2V8	3.400	05/13/25	05/13/25	425,000	426,632	96.90	411,836	(14,796)	5.53%	260	0.73%
05/11/21	General Dynamics Corporation	369550BG2	3.500	05/15/25	05/15/25	350,000	380,073	90'.26	339,697	(40,376)	5.52%	562	0.60%

					Eff Mat	200	Director	Morko+	Morlot	Porilogall		40,00	0/ ML+
Purcnase Date	Iype or Investment	CUSIP	Conpon	Maturity Date	Еп маt. Date	rar Value	Furchase Cost	Market	Market Value	Unrealized Gain/Loss	ΥTΜ	Days to Eff. Mat.	% MKT Value
02/10/22	Qualcomm Incorporated	747525AF0	3.450	05/20/25	05/20/25	400,000	412,594	96.88	387,528	(25,066)	2.57%	267	%69.0
12/15/21	Pfizer Inc	717081EX7	0.800	05/28/25	05/28/25	475,000	466,704	93.00	441,768	(24,936)	2.50%	575	0.78%
06/15/22	Cisco Systems Inc	17275RAW2	3.500	06/15/25	06/15/25	400,000	397,604	96.98	387,917	(6,687)	5.47%	593	%69.0
09/01/22	Treasury Note	91282CEU1	2.875	06/15/25	06/15/25	1,600,000	1,571,813	96.42	1,542,750	(29,063)	5.20%	593	2.74%
11/17/20	Treasury Note	912828ZW3	0.250	06/30/25	06/30/25	1,750,000	1,710,434	92.23	1,614,102	(96,332)	5.18%	809	2.86%
09/30/22	Treasury Note	91282CEY3	3.000	07/15/25	07/15/25	1,200,000	1,162,125	96.49	1,157,859	(4,266)	5.17%	623	2.05%
09/25/20	Intel Corp	458140AS9	3.700	07/29/25	07/29/25	400,000	447,035	96.84	387,365	(59,670)	5.62%	637	%69'0
09/24/20	State Street Corporation	857477AT0	3.550	08/18/25	08/18/25	475,000	531,317	96.07	456,330	(74,987)	5.88%	299	0.81%
06/14/22	Burlington Northern Santa Fe LLC	12189LAY7	3.650	09/01/25	09/01/25	325,000	322,095	96.88	314,847	(7,248)	5.46%	671	0.56%
09/08/22	John Deere Capital Corp	24422EWJ4	4.050	09/08/25	09/08/25	425,000	425,519	97.65	415,007	(10,512)	5.40%	829	0.74%
10/11/22	FFCB	3133ENP95	4.250	09/30/25	09/30/25	1,000,000	995,940	98.23	982,261	(13,679)	5.23%	200	1.74%
11/17/20	FNMA Benchmark Note	3135G06G3	0.500	11/07/25	11/07/25	3,155,000	3,140,117	91.23	2,878,335	(261,782)	5.13%	738	5.10%
06/30/21	Lockheed Martin Corporation	539830BH1	3.550	01/15/26	01/15/26	415,000	432,814	96.08	398,720	(34,094)	5.46%	807	0.71%
01/19/23	FHLB	3130AKQX7	0.700	01/28/26	01/28/26	1,050,000	949,566	90.46	949,784	218	5.27%	820	1.68%
12/06/22	Treasury Note	91282CBQ3	0.500	02/28/26	02/28/26	1,400,000	1,269,855	90.22	1,263,063	(6,792)	4.99%	851	2.24%
06/20/23	FFCB	3133EPCF0	4.500	03/02/26	03/02/26	2,000,000	2,003,788	98.70	1,974,025	(29,763)	2.09%	853	3.50%
01/19/23	FHLB	3130ALHH0	096.0	03/05/26	03/05/26	900,000	817,164	90.70	816,306	(828)	5.23%	856	1.45%
08/30/21	Prudential Financial Inc	74432QCH6	1.500	03/10/26	03/10/26	450,000	455,338	90.29	406,289	(49,049)	2.98%	861	0.72%
02/17/23	FHLB	3130AUU36	4.130	03/13/26	03/13/26	1,250,000	1,239,538	97.80	1,222,446	(17,092)	5.12%	864	2.17%
05/17/23	Loews Corporation	540424AS7	3.750	04/01/26	04/01/26	300,000	294,711	95.62	286,861	(7,850)	5.71%	883	0.51%
11/29/21	Sierra Pacific Power	826418BM6	2.600	05/01/26	05/01/26	375,000	389,284	92.88	348,304	(40,980)	2.69%	913	0.62%
09/13/21	FHLB	3130A8XY4	1.880	09/11/26	09/11/26	300,000	315,528	91.65	274,949	(40,579)	2.05%	1046	0.49%
05/16/23	Public Service Electric And Gas	74456QBR6	2.250	09/15/26	09/15/26	300,000	279,263	91.46	274,372	(4,891)	5.51%	1050	0.49%
03/01/23	Pepsico Inc	713448DN5	2.380	10/06/26	10/06/26	450,000	414,179	92.61	416,730	2,551	2.38%	1071	0.74%
05/09/23	Treasury Note	912828U24	2.000	11/15/26	11/15/26	2,100,000	1,986,468	91.90	1,929,867	(56,601)	4.90%	1111	3.42%
01/13/22	FHLB	3130A9YY1	2.130	12/11/26	12/11/26	700,000	720,418	91.71	641,989	(78,429)	5.04%	1137	1.14%
01/31/23	Treasury Note	912828ZE3	0.630	03/01/27	03/01/27	2,250,000	1,984,481	86.77	1,952,227	(32,254)	4.88%	1217	3.46%
05/11/23	Chevron Corp	166764BX7	2.000	05/11/27	05/11/27	475,000	442,085	89.45	424,889	(17,196)	5.31%	1288	0.75%
03/15/23	Treasury Note	912828ZV5	0.500	06/30/27	06/30/27	1,000,000	875,741	85.48	854,765	(20,976)	4.87%	1338	1.52%
02/15/23	Unitedhealth Group Inc	91324PDE9	2.950	10/15/27	10/15/27	450,000	416,654	90.98	409,398	(7,256)	5.52%	1445	0.73%
		Subtotal			<del>\$</del>	59,245,174	\$ 58,755,919	97	\$ 56,402,378	\$ (2,353,541)	5.39%	536	100.00%
	PFC Bank Balance					·	13,337,738						

												Gain / (Loss)	υ υ	 	· ·
												Purchase Cost			· •
Burbank-Glendale-Pasadena Airport Authority - PFC Account Statement of Purchases - Maturities - Sales As of 10/31/23	PURCHASES	Prepaid Interest	۰ چ			Gain / (Loss)	· \$	 1	•	·		Sale Amount	·	 	· · ·
		Purchase Cost	 · \$			Purchase Cost	· \$	 ı		· •		Sale Price			
		Purchase Price			MATURITIES	Purchase Price					LIVERS	Par Value			
		Par Value				Par Value					PTIONS / DE	Sale Date			
		Maturity pon Date	\$		MAT	Maturity pon Date				<del></del>	SALES / REDEMPTIONS / DELIVERS	Maturity pon Date	l		
		CUSIP Coupon				CUSIP Coupon					'S	CUSIP Coupon			
		เว				เ						ี			
		Type of Investment	ASES			Type of Investment			C	ES		Type of Investment			
		Purchase Date	<b>TOTAL PURCHASES</b>			Purchase Date				IOIAL MAIUKIIIES		Purchase Date			

		Burba	ink-Glend	ale-Pasaden Earni	adena Airport Auth Earnings Report	Burbank-Glendale-Pasadena Airport Authority - PFC Account Earnings Report	scount			
				10/01	10/01/23-10/31/23					
					Realized	Interest				Adjusted
Type of Investment	Type	Coupon	Maturity Date	Previous Accrual	Interest For Period	Paid At Purc/Recv	Current Accrual	Interest Earned	Amrt/Accrt For Period	Total Int. Earned
FIXED INCOME										
Treasury Note	NOTE	2.875	11/30/23	7,729.51	•	•	9,677.60	1,948.09	(1,277.00)	671.09
Citibank NA	NOTE	3.650	01/23/24	3,791.94	•		5,464.86	1,672.92	(104.45)	1,568.47
IBM Corp	NOTE	3.625	02/12/24	2,022.95	•		3,261.49	1,238.54	(980.71)	257.83
Treasury Note	NOTE	0.125	02/15/24	279.38	•		463.65	184.27	450.62	634.89
3M Co	NOTE	1.710	02/14/24	2,965.38	•		4,880.52	1,915.14	(34.10)	1,881.04
Metlife Inc	NOTE	3.600	04/10/24	7,267.50	7,650.00		892.50	1,275.00	(1,031.18)	243.82
Comcast Corporation	NOTE	3.700	04/15/24	7,250.97	7,862.50		698.86	1,310.42	(1,025.64)	284.78
Bank Of New York Mellon Corp	NOTE	3.400	05/15/24	6,101.11		•	7,446.94	1,345.83	(988.67)	357.16
Target Corporation	NOTE	3.500	07/01/24	3,718.75	•	•	4,958.33	1,239.58	(719.16)	520.42
Bristol-Myers Squibb Co	NOTE	2.900	07/26/24	2,356.25	•	•	3,443.75	1,087.50	(734.97)	352.53
Honeywell International Inc	NOTE	2.300	08/15/24	1,146.17	1	,	1,893.67	747.50	(194.99)	552.51
Treasury Note	NOTE	1.875	08/31/24	2,554.95			5,109.89	2,554.94	(1,870.52)	684.42
United Parcel Service	NOTE	2.200	09/01/24	685.67	•	•	1,371.33	99.589	(478.18)	207.48
PNC Funding Corp	NOTE	3.300	10/30/24	4,498.54	5,362.50	•	29.79	893.75	(359.06)	534.69
Wisconsin Electric Power Company	NOTE	2.050	12/15/24	2,112.64	1	•	2,710.56	597.92	(377.41)	220.51
FFCB	NOTE	1.130	01/06/25	1,221.88	1	•	1,653.13	431.25	28.88	460.13
Federal National Mortgage Assoc	NOTE	1.630	01/07/25	6,635.42	1	,	9,005.21	2,369.79	(875.00)	1,494.79
Apple Inc	NOTE	2.750	01/13/25	2,532.29	1	•	3,506.25	973.96	63.13	1,037.09
US Bank NA/Cincinnati	NOTE	2.050	01/21/25	1,893.40			2,704.86	811.46	(21.46)	790.00
Merck & Co Inc	NOTE	2.750	02/10/25	1,690.79	1	,	2,685.38	994.59	451.89	1,446.48
FHLMC Reference Note	NOTE	1.500	02/12/25	3,572.92	1	,	5,760.42	2,187.50	(423.98)	1,763.52
FFCB	NOTE	1.750	02/25/25	2,187.50	,	1	4,010.42	1,822.92	(76.90)	1,746.02
Exxon Mobil Corp	NOTE	2.709	03/06/25	846.56	•	•	1,862.44	1,015.88	(476.78)	539.10
Ace InA Holdings Inc	NOTE	3.150	03/15/25	00.609	•	,	1,750.88	1,141.88	(796.61)	345.27
Treasury Note	NOTE	0.050	03/31/25	21.86	•	•	699.45	677.59	215.45	893.04
General Dynamics Corporation	NOTE	3.250	04/01/25		•	•	135.42	135.42	(100.50)	34.92
Federal Home Loan Banks	NOTE	0.500	04/14/25	3,363.19	3,625.00		342.36	604.17	(74.30)	529.87
Home Depot Inc	NOTE	2.700	04/15/25	5,291.25	5,737.50		510.00	956.25	178.07	1,134.32
FNMA	NOTE	0.630	04/22/25	3,381.51	3,828.13		191.41	638.03	1,029.98	1,668.01
Caterpillar Financial Services	NOTE	3.400	05/13/25	5,539.17	1	•	6,743.33	1,204.16	(46.43)	1,157.73
General Dynamics Corporation	NOTE	3.500	05/15/25	4,627.78	•		5,648.61	1,020.83	(635.58)	385.25
Qualcomm Incorporated	NOTE	3.450	05/20/25	5,021.67	•		6,171.67	1,150.00	(318.41)	831.59
Pfizer Inc	NOTE	0.800	05/28/25	1,298.33	1	•	1,615.00	316.67	204.10	520.77
Truist Financial Corp	NOTE	2.280	06/09/25	1,745.47			4,446.85	2,701.38	95.62	2,797.00

					Realized	Interest				Adjusted
Type of Investment	Type	Coupon	Maturity Date	Previous Accrual	Interest For Period	Paid At Purc/Recv	Current	Interest	Amrt/Accrt For Period	Total Int. Earned
Cisco Systems Inc	NOTE	3.500	06/15/25	4,122.22	1		5,288.89	1,166.67	66.68	1,233.35
Treasury Note	NOTE	2.875	06/15/25	13,573.77		1	17,469.95	3,896.18	859.21	4,755.39
Treasury Note	NOTE	0.250	06/30/25	1,105.64	•	•	1,474.18	368.54	933.67	1,302.21
Treasury Note	NOTE	3.000	07/15/25	7,630.43	•	•	10,663.04	3,032.61	1,155.63	4,188.24
Intel Corp	NOTE	3.700	07/29/25	2,548.89	•	•	3,782.22	1,233.33	(837.37)	395.96
State Street Corporation	NOTE	3.550	08/18/25	2,014.13	•	•	3,419.34	1,405.21	(1,012.80)	392.41
Burlington Northern Santa Fe LLC	NOTE	3.650	09/01/25	988.54	•	•	1,977.08	988.54	75.47	1,064.01
John Deere Capital Corp	NOTE	4.050	09/08/25	1,099.69	1	1	2,534.06	1,434.37	(14.46)	1,419.91
FFCB	NOTE	4.250	09/30/25	118.06	1	•	3,659.72	3,541.66	114.04	3,655.70
FNMA Benchmark Note	NOTE	0.500	11/07/25	6,310.00	,	•	7,624.58	1,314.58	311.02	1,625.60
Lockheed Martin Corporation	NOTE	3.550	01/15/26	3,110.19	,	•	4,337.90	1,227.71	(343.47)	884.24
FHLB	NOTE	0.700	01/28/26	1,286.25	1	1	1,898.75	612.50	2,769.32	3,381.82
Treasury Note	NOTE	0.500	02/28/26	596.15	,	•	1,192.31	596.16	3,731.37	4,327.53
FFCB	NOTE	4.500	03/02/26	7,250.00	,	•	14,750.00	7,500.00	(117.03)	7,382.97
FHLB	NOTE	0.960	03/05/26	624.00	•	•	1,344.00	720.00	2,208.97	2,928.97
Prudential Financial Inc	NOTE	1.500	03/10/26	393.75	•	•	956.25	562.50	(98.18)	464.32
FHLB	NOTE	4.130	03/13/26	2,578.13	•	•	6,875.00	4,296.87	284.82	4,581.69
Loews Corporation	NOTE	3.750	04/01/26	•	•	•	937.50	937.50	153.75	1,091.25
Sierra Pacific Power	NOTE	2.600	05/01/26	4,062.50	4,875.00	•	•	812.50	(264.67)	547.83
Bank of America Corp	NOTE	4.830	07/22/26	4,579.62	•	•	6,570.75	1,991.13	117.99	2,109.12
FHLB	NOTE	1.880	09/11/26	312.50	•	•	781.25	468.75	(259.24)	209.51
Public Service Electric And Gas	NOTE	2.250	09/15/26	300.00	•	•	862.50	562.50	519.84	1,082.34
Pepsico Inc	NOTE	2.380	10/06/26	5,195.31	5,343.75	•	742.19	890.63	831.09	1,721.72
Morgan Stanley	NOTE	6.140	10/16/26	14,769.56	16,112.25	1	1,342.69	2,685.38	(312.24)	2,373.14
Treasury Note	NOTE	2.875	11/30/23	15,864.13	,	•	19,402.17	3,538.04	2,738.89	6,276.93
FHLB	NOTE	2.130	12/11/26	4,545.14	,	•	5,784.72	1,239.58	(346.67)	892.91
JP Morgan Chase & CO	NOTE	1.040	02/04/27	988.00	,	•	1,508.00	520.00	1,377.18	1,897.18
Treasury Note	NOTE	0.630	03/01/27	38.42	,	1	1,229.51	1,191.09	5,418.73	6,609.82
Chevron Corp	NOTE	2.000	05/11/27	3,685.21	,	•	4,474.90	789.69	688.84	1,478.53
Treasury Note	NOTE	0.500	06/30/27	1,263.59	•	•	1,684.78	421.19	2,458.20	2,879.39
Unitedhealth Group Inc	NOTE	2.950	10/15/27	6,121.25	6,637.50		290.00	1,106.25	596.16	1,702.41
	Subtotal			\$ 223,036.77	\$ 67,034.13	· &	\$ 246,905.09	\$ 90,902.45	\$ 12,500.49	\$ 103,402.94
CASH EQUIVALENTS										

	Adjusted	Total Int.	Earned	\$ 19,179.12	122,582.06
	`			↔	₩
		Amrt/Accrt	<b>For Period</b>	•	\$ 246,905.09 \$ 110,081.57 \$ 12,500.49 \$ 122,582.06
		Interest	Earned	\$ 19,179.12 \$	110,081.57
				↔	₩
scount		Current	Accrual	· •	\$ 246,905.09
rity - PFC Ac	Interest	Paid At	For Period Purc/Recv	ı	•
:ho				↔	₩
sadena Airport Aut Earnings Report 10/01/23-10/31/23	Realized	Interest	or Period	\$ 19,179.12 \$	86,213.25
ing ing /23			ш.	↔	₩
k-Glendale-Pasadena Airport Authority - PFC Account Earnings Report 10/01/23-10/31/23		Maturity Previous	Accrual	<del>У</del>	\$ 223,036.77 \$ 86,213.25 \$
oank-Glend		Maturity	Date		
Burbank			Type Coupon	=	
			Type	Subtotal	TOTAL
		Type of	Investment		

Color   Part						MONTH AND	H AND FOUR MONTHS ENDED OCTOBER 31, 2023 & 2022	% 2022				
Actual 5   Budget   Actual 5			Monthly B	Jorformanco			October 2023	Fiscal VTD	Dorformance	/ Indy 2023 -	odoto odo	. 2023)
Coct 2023   Oct 2022		4	B	C	٥	ш		T   308  - 1	o o	- 6202 (aut)	00100	, LO20)
CAST		Actual \$	Budget	Actual \$ Prior Year	`	Variance Actual Vs.	1	Fiscal	Fiscal	Actual \$ Prior Year		Variance Actual Vs.
CASH	1	Oct 2023	Oct 2023		lote	Budget		YTD	YTD Budget	Fiscal YTD	Note	Budget
State   Stat							OPERATING ACTIVITY CASH RECEIPTS FROM OPERATIONS					
2.80.226 2.41.328 2.335.00 3. 488.859 Parting Sees Roughs - Cheminal Building 5.90.317 5.507.48 (3) 877.142 (4) 141.541 RemainConcession Receipts - Terminal Building 5.90.317 5.507.48 (1) 5.717.20 (1) 141.146 1.957.304 1.1751.004 1.157.304 1.157.304 1.157.304 1.157.304 1.157.304 1.157.304 1.157.304 1.157.304 1.157.305 1.1757.908 (1) 28.934 Ground Transportation Receipts - Cheminal Building 5.90.317 5.507.48 (1) 2.20.41 (1)	_	\$387,924	\$420,334		(2)	(\$32,410)	Landing/Fuel Fees	\$1,644,678	\$1,729,834	\$1,837,069	(2)	(\$85,156)
1,317,444   1,307,430   1,407,730   1,40	7	2,880,296	2,411,338		(3)	468,958		10,458,285	9,766,861	10,092,856	(3)	691,424
13.31   10.25   10.2	ა ⊿	1,513,044	1,351,203		(4) رح	161,841	Kental/Concession Kecelpts - Terminal Building Rental Receints - Other Buildings	5,930,317	5,537,181 5,469,557	5,877,143	(4) (7)	393,136
143.36   454.167   355.759   68   345.461   7   255.555   Other Recemples   194.366   67.367   67.36	ı,	341,411	302,417		(e) (e)	38,994	Ground Transportation	1,288,526	1,244,417	1,220,014	(e) (e) (e)	44,109
479,566   479,566   479,566   479,566   479,566   479,566   479,566   479,566   479,566   479,566   479,566   479,566   479,566   479,566   479,566   479,566   479,566   479,566   479,566   479,576   479,	9	114,389	88,834		(£)	25,555	Other Receipts	393,480	365,584	603,380	(£)	27,896
St. 1582.566   St. 1584.549   St. 1582.494   St. 1582.649   St. 1582.494   St. 1582.649   St. 1582.494   St.	7	479,586	454,167	ı	(8)	25,419	Investment Receipts - Treasurer/Other Interest Earned	2,043,054	1,816,668	1,910,306	(8)	226,386
(\$125.665) (\$135.494) (\$120.313) (10) \$39.929 Administrative Supplies & Contractual Popularia Suppl	∞	\$7,158,296	\$6,395,682		£	\$762,614	CHOLFACTOC MCCT STATMATSCHOOL	\$27,210,520	\$25,930,102	\$26,912,488	(1)	\$1,280,418
1,000,000   1,00	6	(\$125,565)	(\$135,494)		10)	\$9,929	CASH DISBURSEMENTS FROM OFERATIONS Administrative Supplies & Costs	(\$411,328)	(\$521,783)	(\$379,961)	(10)	\$110,455
C300,8170   C301,1206   C300,1200   C300	10	(435,471)	(404,933)		1	(30,538)	Operating Supplies & Maintenance	(1,658,581)	(1,648,781)	(1,458,332)	(11)	(9,800)
(360,619) (171,650) (171	7	(3,036,870)	(3,051,226)		12)	14,356	Contractual Operating Costs	(9,931,891)	(10,515,973)	(10,713,798)	(12)	584,082
(146,4264) (166,4208) (178,149) (1	12	(360,919)	(544,200)		13)	183,281	Contractual Professional Services	(3,326,304)	(3,961,800)	(2,653,637)	(13)	635,496
Content of the cont	<del>2</del> 2	(543,640)	(654,908)		14)	111,268	Wages & Benefits	(2,146,841)	(2,623,433)	(2,346,788)	(14)	476,592
Control   Cont	<u> </u>	(109,663)	(380,625)		(6)	0,,0	Other Operating Costs Bond Debt Service – 2015 Bonds	(302,447)	(463,712)	(247,956)	(CL)	(30,73)
St. 776, 289   (\$6, 052, 492   (\$7, 492, 917)   (\$9)   \$267, 203   3   1   1   1   1   1   1   1   1	16	(792,536)	(764,678)		16)	(27,858)	Parking Tax	(1,578,858)	(1,558,768)	(1,611,637)	(16)	(20,090)
FACILITY IMPROVEMENT TRANSACTIONS   S6,131,770 \$3,111,352 \$6,978,879   FACILITY IMPROVEMENT TRANSACTIONS   S6,131,770 \$3,111,352 \$6,978,879   S1,320,000   S0 (17) \$100,000   Noise Mitigation Program Costs   S20,240   (176,683) (294,756) (18) (432,557)   Other Facility Improvement Program Project Costs   (3,211,798) (1,139,332) (1,413,957) (18) (1739,332) (1,413,957) (18) (1739,340) (19) \$10,410   O (20) (19) \$142,738   AAG Grants - Rocality Improvement Program	17	(\$5,785,289)	(\$6,052,492)		(6)	\$267,203		(\$21,078,750)	(\$22,818,750)	(\$20,933,609)	(6)	\$1,740,000
Section   Sect	6	44 040	400	64 200 414	•	000	INCREASE (DECREASE) IN CASH FROM OPERATIONS	011 707 34	244	010 010		62 000 440
STATE   STAT	0	700,575,14	\$545,T9U	\$1,380,474		41,029,617	I	\$6,131,70	705,111,5¢	45,976,679		\$3,020,418
\$0 (\$100,000) \$0 (17) \$100,000   \$0 (17) \$100,000   \$0 (17) \$100,000   \$0 (17) \$100,000   \$0 (17) \$100,000   \$0 (17) \$100,000   \$0 (17) \$100,000   \$0 (17) \$100,000   \$0 (18) \$122,557   \$0 (18) \$122,240   \$0 (18) \$1220,240   \$0 (18) \$1220,240   \$0 (18) \$1220,240   \$0 (18) \$1220,240   \$0 (18) \$1220,240   \$0 (18) \$1220,240   \$0 (18) \$1220,240   \$0 (18) \$1220,240   \$0 (18) \$1220,240   \$0 (18) \$1220,240   \$0 (18) \$1220,240   \$0 (18) \$1220,240   \$0 (18) \$1220,240   \$0 (18) \$1220,240   \$0 (18) \$1220,240   \$0 (18) \$142,738   \$0 (17) \$1220,240   \$0 (19) \$142,738   \$0 (17) \$1220   \$0 (19) \$142,738   \$0 (17) \$1220,240   \$0 (19) \$142,738   \$0 (							FACILITY IMPROVEMENT TRANSACTIONS					
(\$729,240)         (\$176,683)         (\$24,756)         (\$880,590)         (\$24,756)         (\$18)         (\$52,557)         Other Facility Improvement Program Project Costs         (\$3.211,798)         (\$1,139,332)         (\$143,957)         (\$89)           \$60,590         (\$276,683)         (\$24,756)         (\$480,590)         \$AA Grants - Noise Mitigation Program         \$632,11,798)         (\$1,139,332)         (\$143,3957)         (\$80,590)         \$61,413,957         (\$143,3957)         (\$143,3957)         (\$143,413,957)         (\$143,413,957)         (\$143,413,957)         (\$143,413,957)         (\$143,413,957)         (\$143,413,957)         (\$143,413,957)         (\$143,413,957)         (\$143,413,957)         (\$143,413,957)         (\$143,413,957)         (\$143,413,957)         (\$143,413,957)         (\$143,413,957)         (\$143,413,957)         (\$143,413,957)         (\$143,413,957)         (\$143,410)         (	19	0\$	(\$100,000)	) 0\$		\$100,000	Noise Mitigation Program Costs	0\$	(\$100,000)	\$0		\$100,000
CASH RECEIPTS FROM FUNDING SOURCES   \$80,590   \$80,590   \$142,738   \$142,733   \$142,738   \$142,73	20	(729,240)	(176,683)			(\$452,557)	Other Facility Improvement Program Project Costs	(3,211,798)	(1,139,332)	(1,413,957)		(2,072,466)
\$0         \$80,590         \$0         (17)         (\$80,590)         FAA Grants - Noise Mitigation Program         \$0         \$80,590         \$0         (17)           142,738         0         0         (19)         \$142,738         FAA Grants - Facility Improvement Program         142,738         0         113,340         (19)           0         19,410         0         (20)         (\$19,410)         Passenger Facility Charge Receipts/Reserves         535,041         19,410         2,032,061         (20)           \$142,738         \$100,000         \$0         (21)         \$6         Customer Facility Charge Reserves         \$677,779         \$355,041         19,410         2,032,061         (20)           \$142,738         \$100,000         \$0         (21)         \$42,738         \$677,779         \$355,041         19,410         2,032,061         (20)           INCREASE (DECREASE) - FACILITY / NOISE MITIGATION TRANSACTIONS         FEDERAL RELIEF GRANT FUNDS         \$133,978         \$733,444         \$731,444         \$1           \$1         FEDERAL RELIEF GRANT FUNDS         \$1,085,114         \$2         \$7,095,114         \$2         \$1           \$1         \$2         \$2 <td< th=""><td>i</td><td></td><td>(0)</td><td>(0)</td><td></td><td></td><td>CASH RECEIPTS FROM FUNDING SOURCES</td><td></td><td>(1))</td><td>( )</td><td></td><td>())</td></td<>	i		(0)	(0)			CASH RECEIPTS FROM FUNDING SOURCES		(1))	( )		())
142,738         0         (19)         \$142,738         FAA Grants - Facility Improvement Program         142,738         0         113,340         (19)           0         19,410         (20)         (\$19,410)         Passenger Facility Charge Receipts/Reserves         535,041         19,410         2,032,061         (20)           \$142,738         \$100,000         \$0         (21)         \$0         \$1,095,114         \$0         \$1	22	\$0	\$80,590		17)	(\$80,590)	FAA Grants - Noise Mitigation Program	\$0	\$80,590	\$0	(17)	(\$80,590)
19,410   0 (20) (\$19,410)   Passenger Facility Charge Receipts/Reserves   535,041   19,410   2,032,061 (20)   (21)   0 (21)   (21)   0 (21)   (22)   (21)   (22)   (21)   (22)   (21)   (22)   (21)   (22)   (21)   (22)   (21)   (22)	23	142,738	0		(61	\$142,738	FAA Grants - Facility Improvement Program	142,738	0	113,340	(19)	142,738
\$142,738	24	0 0	19,410		20)	(\$19,410)	Passenger Facility Charge Receipts/Reserves	535,041	19,410	2,032,061	(20)	515,631
See, 502   (\$176, 683)   (\$294,756)   (\$409,819)	26 26	\$142,738	\$100,000	1		\$42,738	Custoffiel actiffy Cliated Total ves	\$677,779	\$350,000	\$2,145,401	(14)	\$327,779
(\$586,502)         (\$176,683)         (\$294,756)         (\$409,819)         (\$409,819)         \$731,444           FEDERAL RELIEF GRANT FUNDS           \$0         \$0         ARPA Grant Funds         \$733,646         \$0         \$1,095,114         (22)           NET INCREASE (DECREASE) IN CASH FROM OPERATIONS           \$786,505         \$166,507         \$1,085,718         \$619,998         \$7,805,437						INCREA	SE (DECREASE) – FACILITY / NOISE MITIGATION TRANSACTIC	SNO				
FEDERAL RELIEF GRANT FUNDS   \$0   \$0   \$0   \$1,095,114   (22)   \$0   \$1,095,114   (22)   \$1,085,118   \$1,085,118   \$1,085,718   \$1,08	27	(\$586,502)	(\$176,683)	(\$294,756)		(\$409,819)		(\$2,534,019)	(\$889,332)	\$731,444	- 1	(\$1,644,687)
\$0 \$0 \$0 \$0 \$0 \$0 \$0 PRPA Grant Funds \$1,095,114 (22) \$ \$16,507 \$1,085,718 \$619,998 \$ \$1,095,114 (22)							FEDERAL RELIEF GRANT FUNDS					
NET INCREASE (DECREASE) IN CASH FROM OPERATIONS \$4,331,397 \$2,222,020 \$7,805,437 \$786,505 \$166,507 \$1,085,718	28	\$0	\$0		22)	\$0		\$733,646	\$0	\$1,095,114	(22)	\$733,646
\$786,505 \$166,507 \$1,085,718 \$619,998 \$7,805,437						Z	ET INCREASE (DECREASE) IN CASH FROM OPERATIONS					
	29	\$786,505	\$166,507	\$1,085,718		\$619,998	-	\$4,331,397	\$2,222,020	\$7,805,437		\$2,109,377

					BUR	BURBANK-GLENDALE-PASADENA AIRPORT AUTHORITY	SRITY				
					MOM	SCHEDULE OF CASH RECEIPTS AND DISBURSEMENTS MONTH AND FOUR MONTHS ENDED OCTOBER 31, 2023 & 2022	rs k 2022				
						October 2023					
		Monthly F	<b>Monthly Performance</b>				Fiscal YTD	Performance	Fiscal YTD Performance (July 2023 - October 2023)	ctober	2023)
	∢	В	ပ	D	Ш		ш	ტ	I	_	٦
			Actual \$		Variance				Actual \$		Variance
	Actual \$	Budget	Prior Year		Actual Vs.		Fiscal	Fiscal	Prior Year	∢	Actual Vs.
	Oct 2023	Oct 2023	Oct 2022	Note	Budget		YTD	YTD Budget	Fiscal YTD No	Note	Budget
						NET INCREASE (DECREASE) IN CASH FROM OPERATIONS					
29	\$786,505	\$166,507	\$1,085,718	1	\$619,998		\$4,331,397	\$2,222,020	\$7,805,437	"	\$2,109,377
						REPLACEMENT PASSENGER TERMINAL PROJECT					
						CASH DISBURSEMENTS					
30	(\$5,554,885)	(\$4,661,495)	(\$322,431) (23)	(23)	(\$893,390)	Replacement Passenger Terminal Project Costs	(\$23,788,551) (\$17,391,542)	(\$17,391,542)	(1,428,104) (23) (\$6,397,009)	23) (	\$6,397,009)
						NET INCREASE (DECREASE) IN CASH - TOTAL					
31	(\$4,768,380)	(\$4,494,988)	\$763,287		(\$273,392)		(\$19,457,154) (\$15,169,522)	(\$15,169,522)	\$6,377,333	3)	(\$4,287,632)
				l							
	Note 1 - Due to ti	mina of invoices	and payments th	ereof. t	he cash to buc	Note 1 - Due to timing of invoices and payments thereof, the cash to budget analysis may not fully reflect current status of the project. Reimbursement pending for eligible expenditures from awarded BIL grants	mbursement pendir	na for eliaible exp	enditures from aw	varded B	IL grants
	and FA/	and FAA approved use of PFC fees (design costs).	of PFC fees (desi	yn cost	s).		-	-			·

# NOTES TO SCHEDULE OF CASH RECEIPTS AND DISBURSEMENTS MONTH AND FOUR MONTHS ENDED OCTOBER 31, 2023 & 2022

#### **General Comments**

The Schedule of Cash Receipts and Disbursements ("Schedule") represents the cash basis activity for the month and fiscal year-to-date ("FYTD") compared to the allocation of the annual adopted budget.

The Schedule consists of two sections: Operating Activity and Facility Improvement Transactions. Receipts are shown as positive amounts and disbursements as negative amounts. Favorable budget variances are shown as positive amounts and unfavorable variances as negative amounts. Because this Schedule is on a cash basis, cash timing differences may contribute to budget variances.

The Operating Activity receipts include charges for services (parking, landing fees and concessions), tenant rents, fuel flowage fees, other revenues and investment receipts. The Operating Activity disbursements include costs of services, materials, contracts, personnel and debt service.

Facility Improvement Transactions represent the activity for the Authority's capital program, which consists of Other Facility Improvement Program Projects and the Noise Mitigation Program.

FY 2024 Replacement Passenger Terminal ("RPT") Project expenditures are programmed to be initially funded through the Bipartisan Infrastructure Law grants and commercial paper program ("CP") pending issuance of the construction financing scheduled for late spring of 2024. In addition, design costs are programmed to be funded through FAA-approved use of Passenger Facility Charge ("PFC") fees.

The FY 2024 Non-RPT Capital Program expenditures are primarily funded through the following sources:

- FAA-approved PFC program receipts/reserves;
- Grants; and
- Operating Revenues

The notes below provide additional information regarding the performance results detailed in the "Schedule of Cash Receipts and Disbursements."

A Supplemental Schedule of Cash Receipts and Disbursements reflecting the activities related to the 2012 Bond debt service for the Regional Intermodal Transportation Center / Consolidated Rental Car Facility is also presented.

FY 2024 projected operational activity has been based essentially flat to FY 2023 levels. The Authority's Adopted FY 2024 budget is based on the following quarterly activity assumptions to reflect seasonal fluctuations:

- Q1 (July September): 1,620,000 (represents 27% of total)
- Q2 (October December): 1,560,000 (represents 26% of total)
- Q3 (January March): 1,200,000 (represents 20% of total)
- Q4 (April June): 1,620,000 (represents 27% of total)

Passengers decreased by 3.17% FYTD October when compared to the same period in FY 2023, and unfavorable to the budget assumption by 1.34%. However, overall financial performance FYTD October remains positive to the budget.

(Continued)

NOTES TO SCHEDULE OF CASH RECEIPTS AND DISBURSEMENTS MONTH AND FOUR MONTHS ENDED OCTOBER 31, 2023 & 2022

#### NOTE (1) - Cash Receipts from Operations

Cash receipts from operations exceed the budget in FYTD October. On an accrual basis, operating revenues exceed the budget in FYTD October by \$1,421,039. See notes 2 through 8 for additional information regarding operating receipts.

#### NOTE (2) - Landing/Fuel Fees

Landing Fees are based on landed weight of the aircraft. Fuel fees are charged at a rate of \$0.05 a gallon to non-signatory air carriers for fuel loaded at BUR. On an accrual basis, Landing Fees combined with Fuel Flowage Fees are under budget by \$6,520 FYTD October.

#### NOTE (3) - Parking Fees

Parking fee revenues performed slightly above the budget forecast. Accrual basis Parking Fees exceed the budget by \$400,214 FYTD October.

#### NOTE (4) - Rental/Concession Receipts - Terminal Building

Terminal Building rental/concession receipts exceed the budget FYTD October partially due to the timing of receipts. Accrual basis Terminal Building rents/concessions exceed the budget by \$222,284 FYTD October.

#### NOTE (5) - Rental Receipts - Other Buildings

Other Buildings rental receipts exceed the budget FYTD October partially due to the timing of receipts.

Accrual basis Other Building rents are \$135,579 above budget expectations FYTD October due to CPI adjustments.

#### NOTE (6) - Ground Transportation

This category consists of off-airport access fees and TNC activity. Accrual basis Ground Transportation receipts are under budget by \$120,966 FYTD October.

#### NOTE (7) - Other Receipts

FYTD October Other Receipts consist primarily of ground handling and airfield access fees. Accrual basis Other Receipts are \$116,746 ahead of budget FYTD October.

#### NOTE (8) - Investment Receipts - Treasurer

This line item represents cash received from the investment of funds. These receipts fluctuate in response to interest rate and portfolio balance changes, the timing of coupon payments and individual investment maturities. Accrual basis investment income exceeds the budget by \$673,702 FYTD October.

#### NOTE (9) - Cash Disbursements from Operations

Overall operating disbursements on a cash basis and accrual basis are favorably under the budget FYTD October. See additional information on operating disbursement in notes 10 through 16.

#### NOTE (10) - Administrative Supplies & Costs

This line item includes office supplies, printing, postage and delivery, office equipment service and lease, recruiting, membership, uniform, Commission meeting, conference and training costs.

(Continued)

## NOTES TO SCHEDULE OF CASH RECEIPTS AND DISBURSEMENTS MONTH AND FOUR MONTHS ENDED OCTOBER 31, 2023 & 2022

#### NOTE (11) - Operating Supplies & Maintenance

This line item includes utilities, fuel, general repairs and maintenance, landscaping, supplies and telephone costs.

#### NOTE (12) - Contractual Operating Costs

This line item includes various contractual operating costs such as ARFF services, janitorial services, systems and vehicle repair, parking operations and the TBI Airport Management contract costs.

#### NOTE (13) - Contractual Professional Services

This line item includes various professional services such as legal, auditing, noise, financial and insurance.

#### NOTE (14) - Wages and Benefits

Wages and Benefits consist of payroll and fringe benefit costs for the Airport Police officers, and include the impact of the terms of the Memorandum of Understanding effective February 2023. Wages and Benefits include overtime for film location services which are recovered through the related film revenue.

#### NOTE (15) - Other Operating Costs

This line item primarily includes public relations/advertising, air service retention, and license/permit fees.

#### NOTE (16) - Parking Tax

The 12% City of Burbank parking tax is paid quarterly for the prior three-month period. October remittance, in the amount of \$792,536, covers parking activity for the months of July, August, and September 2023.

#### NOTE (17) - Noise Mitigation Program

FAA Grants are budgeted to partially fund the multi-year Part 150 Update project. A RFP for the Part 150 Update was issued in 3rd Quarter of FY 2023 and a contract is scheduled for award in third quarter of FY 2024.

#### NOTE (18) - Other Facility Improvement Program Projects

Other Facility Improvement Program Project costs on a cash basis exceed the budget FYTD October primarily due to payments of FY 2023 costs for the completion of the Airfield Lighting Vault replacement and the development of Parking Lot F, and expenditures related to the Common Use Passenger Processing System ("CUPPS") upgrade, which is to be fully reimbursed by the airlines over a 12-month period.

#### NOTE (19) - FAA Grants - Facility Improvement Program Projects

FAA Grants are budgeted to partially fund a new ARFF vehicle.

#### NOTE (20) - Passenger Facility Charge Receipts/Reserves

A number of capital projects are budgeted to be funded or partially funded by Passenger Facility Charges, including the completion of the Runway 8 PAPI relocation, Runway and Taxiway Shoulder Rehabilitation, a new ARFF vehicle, and the Part 150 Update project.

(Continued)

NOTES TO SCHEDULE OF CASH RECEIPTS AND DISBURSEMENTS MONTH AND FOUR MONTHS ENDED OCTOBER 31, 2023 & 2022

#### NOTE (21) - Customer Facility Charge Reserves

The Regional Intermodal Transportation Center ("RITC") Art in Public Places capital project is budgeted to be funded by Customer Facility Charge Reserves.

#### NOTE (22) - Federal Relief Grant Funds

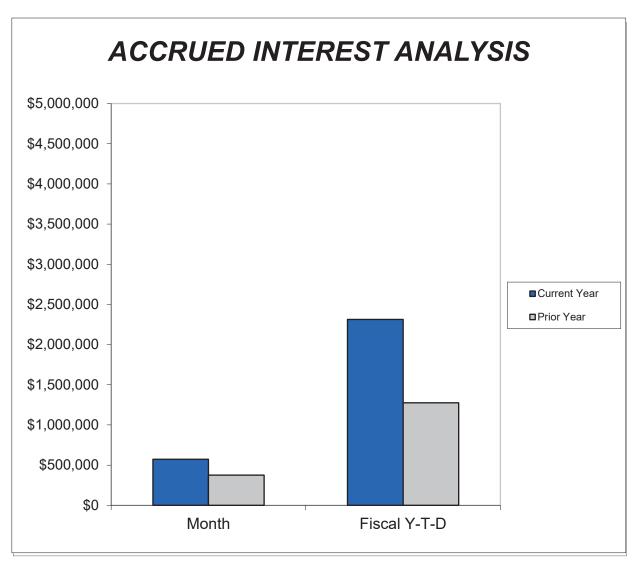
All available non-concessionaire awarded federal relief funds were utilized towards FY 2023 bond debt service and personnel costs. The remaining concessionaire relief funds (\$2,560,425) apply only as direct payments to qualifying concessionaires and will be utilized once approved by the FAA.

#### NOTE (23) - Replacement Passenger Terminal Project

The Authority programmed appropriations in the amount of \$158,579,049 for development of the multi-year RPT program. RPT costs on a cash basis exceeds the budget FYTD October by \$6,397,009 primarily due to the timing of payments. The majority of cash expenditures for FYTD October are related to Holder, Pankow, TEC JV (\$19,376,883).

#### 10,523 0 \$1,023,613 859,449 \$153,641 Actual Vs. Variance Budget Fiscal YTD Performance (July 2023 - October 2023) 4 available awarded federal relief funds were utilized towards FY 2023 Bond debt service costs and no further drawdowns will be applied to FY 2024 debt service. Note 4 3 (2 (3 Customer Facility Charges ("CFCs") and Facility Rents. Under the terms of the Bond Indenture, as amended, all CFCs collected subsequent to July 1, 2014 \$1,525,382 \$1,730,033 1,426,999 313,647 (1,945,297)In the event of a shortfall of receipts to meet the required payment obligations (i.e., CFC collections perform under budget projections), the Authority holds Fiscal YTD Prior Year At fiscal year-end, upon conclusion of the required reconciliation, any excess surplus accumulated will be evaluated and applied toward the allowed uses Actual \$ REGIONAL INTERMODAL TRANSPORTATION CENTER / CONSOLIDATED RENTAL CAR FACILITY PAYMENTS AND COLLECTIONS On July 1, 2014, the terms and conditions of the Non-Exclusive Concession and Lease Agreement with the respective Rent-A-Car Companies became The debt service on the 2012 Revenue Bonds and the repayment to the Authority of the loans to the Rent-A-Car Companies ("RACs") is payable from (1,944,144)\$0 410,812 \$1,533,332 YTD Budget (1,944,144)421,335 \$1,686,973 859,449 \$1,023,613 CFCs of \$6 per day per transaction, up to a maximum of five days, are collected and applied to the 2012 Bond debt service. Actual \$ Fiscal SUPPLEMENTAL SCHEDULE OF CASH RECEIPTS AND DISBURSEMENTS BURBANK-GLENDALE-PASADENA AIRPORT AUTHORITY YTD under the terms and conditions of the Non-Exclusive Concession and Lease Agreement wit the Rent-A-Car Companies. MONTH AND FOUR MONTHS ENDED OCTOBER 31, 2023 & 2022 Payments to Bond Trustee for 2012 Bond Debt Service Federal Relief Grant Funds - 2012 Bond Debt Service Facility Rent receipts may be applied to the 2012 Bond debt service or other allowable uses. October 2023 the right to adjust the Facility Rent paid by the rental car companies on a 30-day notice. Customer Facility Charge Receipts are remitted to the Bond Trustee for the 2012 Bond debt service. Facility Rent Net RITC / ConRAC Facility Payments and Collections effective, including the collection of Facility Rent. 17,757 0 \$55,385 \$73,142 Customer Facility Charge ("CFC") Receipts Actual Vs. Variance Budget Ш Note 4 (2)Federal Relief Grant Funds **Monthly Performance** (\$8,633) \$421,720 55,971 (486,324)Prior Year Oct 2022 Actual \$ 486,036) \$0 Facility Rent \$383,333 102,703 Budget Oct 2023 **General Comments** (486,036) \$438,718 120,460 \$73,142 Actual \$ Oct 2023 Note (1) -Note (2) -Note (3) -Note (4) -⋖ 35 36 37 38 39

### Burbank-Glendale-Pasadena Airport Authority



	October 2023	October 2022
Accrued Interest Revenue - Month	\$571,960	\$375,043
Accrued Interest Revenue - FYTD	\$2,312,570	\$1,276,425
Month End Portfolio Balance	\$265,792,411	\$274,930,185
Yield to Maturity	5.03%	4.43%

### **Supplement to the October 2023 Treasurer's Report**

FYTD October 2023 Cash Expenditures

Replacement Passenger Terminal Project (RPT)

#### BURBANK-GLENDALE-PASADENA AIRPORT AUTHORITY Replacement Passenger Terminal Project (RPT) FY 2024 Cash Expenditures: Authorized Contracts

		Prior Fiscal Years'	Current	October 2023	FYTD 2024 (July - October)	Remaining	Project-to-date Total
Consultant/Vendor	Scope of Work	Cash Expenditures	Authorized Amounts (1)	Cash Expenditures	Cash Expenditures	Contract Amount	Cash Expenditures
AECOM (1a)	Program Management Services	\$ 4,172,454	N/A	-	-	N/A	\$ 4,172,454
Jacobs Project Management Company (1a)	Program Management Services	4,154,588	13,321,911	381,777	1,544,213	7,623,110	5,698,801
Airport & Aviation Professionals	Airline Technical & Financial	4,134,300	13,321,911	301,777	1,044,213	7,023,110	3,090,001
Inc. (AvAirPros) (1b)	Coordination Services	216,599	350,000	30,012	97,090	252,910	313,689
Conway Consulting (1b)	Technical Support	211,327	150,000	42,892	99,054	50,946	310,381
Georgino Development (1b)	Strategic Planning Services	85,500	57,600	4,800	18,900	38,700	104,400
Public Resources Advisory Group (PRAG) (1b)	Financial Advisory Services	245,608	275,000	11,619	77,474	197,526	323,082
Ricondo & Associates (1b)	Financial Feasibility Services	351,440	356,000	74,083	200,064	155,936	551,504
Geosyntec Consultants (1c)	Soil Management Services	8,586	N/A	-	-	N/A	8,586
Holder, Pankow, TEC JV (1d)	Design Builder	14,288,816	55,000,000	4,624,161	19,376,883	21,334,301	33,665,699
Fitch Ratings (2)	Rating Agency	-	N/A	-	35,000	N/A	35,000
Orrick, Herrington & Sutcliffe (2)	Bond Counsel	467,197	N/A	14,621	169,715	N/A	636,912
Chapman (2)	Legal Services	70,000	N/A	-	-	N/A	70,000
Geraci (2)	Legal Services	-	N/A	2,000	2,000	N/A	2,000
McDermott (2)	Legal Services	-	N/A	-	5,000	N/A	5,000
Moody's (2)	Rating Agency	-	N/A	-	28,900	N/A	28,900
Richards, Watson & Gershon (2)	Legal Services	237,956	N/A	9,256	43,163	N/A	281,119
Ring Bender (2)	Legal Services	4,793	N/A	-	-	N/A	4,793
S & P Global Rating (2)	Rating Agency		N/A	-	21,000	N/A	21,000
THU Legal Consulting (2)	Consulting Services	37,440	150,000	13,040	55,800	94,200	93,240
Thriving Restaurants (2)	Consulting Services	5,000	N/A	-	-	N/A	5,000
Zions Bancorporation (2)	Consulting Services	-	N/A	2,500	2,500	N/A	2,500
RS&H (3)	Environmental Impact Study (EIS) Services	339,782	AIP / PFC Funded	-	18,234	N/A	358,016
XI-3 Corporation (4)	Consulting Services	91,770	96,000	-	-	4,230	91,770
City of Burbank (5a)	Burbank Water & Power Aid-in-Construction Deposit	569,000	1,905,000	-	1,411,000	N/A	1,980,000
City of Burbank (5b)	Plan Check Services	-	344,124	344,124	344,124	N/A	344,124
Barclays Bank (6)	CP Program / LOC Bank	-	N/A	-	120,445	N/A	120,445
Sumitomo Mitsui (6)	CP Program / LOC Bank	-	N/A	-	117,773	N/A	117,773
Meetings	Various Expenses	30,026	N/A	-	-	N/A	30,026
Licenses & Fees	Various Expenses	4,276	N/A	-	219	N/A	4,495
TOTALS		\$ 25,592,158	\$ 72,005,635	\$ 5,554,885	\$ 23,788,551	\$ 29,751,859	\$ 49,380,709

# BURBANK-GLENDALE-PASADENA AIRPORT AUTHORITY Notes to Replacement Passenger Terminal Project Schedule Project Costs as of October 2023

- (1) Current authorized NTE Contract amounts represent Commission approved appropriations. The FY 2024 adopted budget includes appropriations of \$158,579,049 for the RPT project.
  - (1a) The Jacobs' authorized amount represents the following

Commission approved Task Orders against the Professional Services agreement to date:

Task Order 1 (Development of the Program Operations Manual) - \$1,419,896

Task Order 2 (Procurement of Progressive Design Builder) - \$1,463,250

Task Order 3 (Phase 2 Design and Pre-Construction Support Services) - \$10,438,765

- (1b) These Professional Services contracts for technical, financial, and strategic airport services were presented and approved on August 28, 2023 to be effective July 1, 2023. These are muti-year support services contracts.
- (1c) This Professional Services contract for geotechnical support was approved on September 1, 2022 to be effective August 1, 2022 through June 30, 2023.
- (1d) In December 2022, the Commission approved \$55,000,000 for Phase 1 design services of the RPT project to develop the 60% design level and Guaranteed Maximum Price. Phase 1 services are anticipated to be completed by April 2024. Appropriations are included in the FY 2024 budget to support this item.
- (2) Legal services and professional services to be utilized on an as needed basis.
- (3) RS&H expenditures are for the FAA's Written Re-evaluation of the construction noise section in the Environmental Impact Study as directed by the Ninth Circuit.
- (4) XI-3 Corporation: RFP coordination and technical support services for the selection of the progressive design-builder. Commission approved professional services agreement in July 2022 (NTE \$50,000) which was increased by an amendment in October 2022 to NTE \$96,000.
- (5a) The Commission approved Aid-In-Construction payments with BWP for deposits as follows:
  - 1) June 26, 2023 \$494,000
  - 2) September 18, 2023 \$1,411,000
- (5b) The Commission approved payment on October 16, 2023 in the amount of \$344,124 for a deposit with the City of Burbank for an independent contractor to undertake plan check services
- (6) LOC banks for the CP program.

#### STAFF REPORT PRESENTED TO THE BURBANK-GLENDALE-PASADENA AIRPORT AUTHORITY FEBRUARY 5, 2024

## PROPOSED RESOLUTION NO. 508 ADOPTING THE 2024 AUTHORITY INVESTMENT POLICY

Prepared by David Kwon Director, Financial Services

#### <u>SUMMARY</u>

Formerly mandated by State law and now currently recommended under Sections 53646(a)(2) and 53646(h) of the California Government Code ("Code"), the Commission annually reviews and approves an investment policy to identify policies and procedures for the prudent and systematic investment to be followed by the Authority Treasurer in the exercise of the investment authority delegated to him/her.

In preparation for the liquidity needs of the Replacement Passenger Terminal ("RPT") project, Staff recommends increasing the current maximum allowable amount of money market funds from 15% to 20% of the Authority's total investments, which also meets the requirements of the Code. All other requirements would remain the same from the 2023 Investment Policy. The Authority's Investment Manager, Columbia Management Investment Advisors LLC ("CMIA"), has also concurred that the 2023 Authority Investment Policy along with the increase in maximum amount for money market mutual funds is appropriate and still remains conservative and consistent with the Authority's overall investment criteria of capital preservation (safety) and liquidity. At its special meeting on January 16, 2024, the Finance and Administration Committee ("Committee") voted unanimously (3–0) to recommend that the Commission adopt the attached proposed Resolution approving the 2024 Investment Policy (Exhibit A), which reaffirms the current 2023 Investment Policy with one change to increase the maximum allowable amount of money market funds from 15% to 20%.

#### DISCUSSION

The Authority was previously required by Section 53646 of the Code to annually review and adopt an investment policy for its restricted and non-restricted cash portfolios. The Legislature amended this statute to make annual investment policy review optional for local agencies and to declare that no liability is incurred for failure to annually adopt an investment policy. However, the Legislature strongly recommends, and the Authority believes it is prudent to continue to annually review and adopt an investment policy. The Authority further requires that CMIA abide by that policy as it makes decisions regarding changes to the Authority's investments. The Authority's investment policy dictates the types and maximum allowable percentages of individual investment vehicles that are permitted to be invested in.

For local governments, including the Authority, State law (Code Section 53600 et seq.) sets forth the types of allowable investments, maximum maturities, maximum concentration of investments by type of investment and issuer, minimum ratings for certain types of investments, and how the investments may be held.

The Authority's investment policy further limits all investments to be more restrictive than the Code. The restrictions in the Code and the additional limitations in the Authority's investment policy mitigate the Authority's interest rate risk, credit risk, concentration of credit risk, and custodial credit risk related to its various investments.

CMIA continues to diligently review and report on the Authority's investments to ensure the Authority's compliance with its investment policy and the Code. The Authority has historically favored holding its investments until they mature. As a result, increasing the maximum allowable amount of money market funds would provide the Authority more flexibility in meeting its cash liquidity needs for the RPT project. CMIA will continue to bring recommendations to the Finance and Administration Committee on individual investments and/or the policy as conditions warrant throughout the year.

#### RECOMMENDATION

At its special meeting on January 16, 2024, the Committee voted unanimously (3–0) to recommend that the Commission adopt the attached proposed Resolution approving the 2024 Investment Policy.

#### **RESOLUTION NO. 508**

# A RESOLUTION OF THE BURBANK-GLENDALE-PASADENA AIRPORT AUTHORITY COMMISSION ADOPTING THE 2024 AUTHORITY INVESTMENT POLICY

The Burbank-Glendale-Pasadena Airport Authority Commission finds, resolves and determines as follows:

Section 1. Recitals.

- A. Government Code Section 53646 authorizes, but no longer requires, local agencies to review and approve an investment policy on an annual basis.
- B. The Burbank-Glendale-Pasadena Airport Authority ("Authority") has a fiduciary responsibility to maximize the use of public funds entrusted to its care, manage those funds wisely and prudently, and protect those funds from financial catastrophes.
- C. The objective and purpose of the Authority's investment program is to maintain a level of investment as near 100% as possible, with due consideration given to such factors as safety, liquidity, yield, and cash flow requirements.
- D. The Commission desires to continue its existing policy to review and approve an investment policy on an annual basis.
- E. The Commission desires to continue its existing investment policy with one change to increase the maximum allowable amount of money market funds from 15% to 20%.
- Section 2. 2024 Investment Policy. The Commission hereby adopts the 2024 Investment Policy attached hereto as Exhibit A. Such policy supersedes all prior investment policies adopted by the Commission.

Section 3.	Effective Date.	This Resolution shall be effective upon adoption.
Adopted this _	day of Febru	uary, 2024.

Attest:	Felicia Williams, President
Jess Talamantes, Secretary	

STATE OF CALIFORNIA	)
COUNTY OF LOS ANGELES	)ss. )
adopted by the Commissioners	tify that the foregoing resolution was duly and regularly of the Burbank-Glendale-Pasadena Airport Authority at of February 2024 by the following vote:
AYES:	
NOES:	
ABSENT:	
	Frank R. Miller
	Assistant Secretary

#### 2024 INVESTMENT POLICY

#### **BURBANK-GLENDALE-PASADENA AIRPORT AUTHORITY**

This document identifies policies and procedures for the prudent and systematic investment policy to be followed by the Burbank-Glendale-Pasadena Airport Authority Treasurer in the exercise of the investment authority delegated to him/her. All of these policies and procedures are within the statutory guidelines provided for in State law.

The Investment Policy must be renewed annually. The Treasurer must present it in draft form to the Finance and Administration Committee for its review and approval prior to presentation to the Authority for its approval.

#### **INVESTMENT MANAGER**

The Treasurer may utilize an Investment Manager in the investment management of the Authority's portfolio(s). The Investment Manager shall comply with the investment restrictions contained in Sections 53601, 53601.1, 53601.5 and 53601.6 of the California Government Code ("Government Code Provisions") and this Investment Policy. In the event the Investment Policy is more restrictive than the Government Code Provisions, the Investment Policy shall control. Further, the Investment Manager shall periodically, but no less than annually, advise the Treasurer and the Authority on recommended changes to the Investment Policy, including any required to bring the policy into compliance with the Government Code Provisions.

#### BASIC POLICY AND OBJECTIVES

Three fundamental criteria shall be followed in the investment program (all investments and deposits). In order of importance they are:

- 1. <u>SAFETY</u>. Investments shall be made in a manner that seeks to ensure the preservation of principal and interest. The Treasurer will evaluate, or have evaluated each investment, seeking quality in issuer and in the underlying security or collateral. He/she will also diversify the portfolio to reduce loss exposure. In the investment of idle cash, the prudent man rule shall be followed. This rule states in essence, that when investing property for the benefit of another, a trustee shall exercise the judgment and care, under the circumstances then prevailing, which persons of prudence, discretion and intelligence exercise in the management of their own affairs, not for speculation, but for investment, considering the probable safety of their capital as well as the probable income to be derived. The Treasurer will remain within the policy maximums regarding asset allocation and maturity guidelines identified on Exhibit A-1.
- 2. <u>LIQUIDITY</u>. To the extent possible, investments will be made whose maturities are compatible with cash flow and will allow for easy and rapid conversion into cash without any loss of value. The Treasurer's monthly report to the Authority is to include a comparison of the actual portfolio to the policy maximums shown on Exhibit A-1.
- 3. <u>YIELD</u>. An acceptable rate of return on investments is desirable, but only after first considering safety of principal and liquidity.

#### TYPES OF INVESTMENTS

- 1. U.S. Treasuries. These are investments in direct obligations of the U.S. Treasury.
- 2. U.S. Agencies. These are obligations of the Federal Home Loan Bank, Federal National Mortgage Association, Federal Farm Credit Bank, etc.
- 3. Time Deposits. Time deposits are to be placed in accordance with the California Government Code, in those banks and savings and loan associations which meet the requirements. Deposits must be either insured or secured by Government securities with a market value of at least 10% in excess of the total amount deposited or real estate mortgages with a value of at least 150% of the total amount deposited. The latest available quarterly financial statements will be evaluated to determine whether an institution meets all the capital levels required by the Financial Institutions Reform, Recovery and Enforcement Act of 1989 (FIRREA), which are also required by the Investment Manager prior to placing deposits.
- 4. Local Agency Investment Funds. This is a pool of funds managed by the State Treasurer's Office and includes only investments that meet the legal requirements.
- 5. Bankers Acceptances. Only those bankers acceptances eligible for purchase by the Federal Reserve System meet eligibility requirements.
- 6. Commercial Paper. Only commercial paper of prime quality of the highest ranking or of the highest letter and numerical rating as provided by Moody's Investors Service or Standard and Poor's may be purchased (A-1/P-1). To be eligible for purchase, commercial paper may not exceed 270 days maturity nor represent more than 10% of the outstanding paper of an issuing corporation. Purchases of commercial paper may not exceed 15% of each agency's surplus money which may be invested.
- 7. Repurchase Agreements. These are a purchase of securities (any of the investments authorized under the Government Code) pursuant to an agreement by which the seller will repurchase such securities on or before a specified date, or on demand of either party, and for a specified amount.
- 8. Money Market Funds. Funds will consist of U.S. Treasury securities only.
- 9. Corporate Medium Term Notes. The Corporate Notes must be issued by corporations organized and operating within the United States or by depository institutions licensed by the United States or any state and operating within the United States that are rated A or better by a nationally recognized rating service (Government Code Section 53601(j)). Purchase requires approval of the Authority Director of Financial Services and the Treasurer.
- 10. Negotiable Certificates of Deposit. These are negotiable investments evidencing a time deposit made with a bank at a fixed rate of interest for a fixed period of time. These investments are liquid and are traded in the market place. The long-term rating of the issuing institution must be A or higher.

In the event a security is downgraded below the minimum authorized rating, the Investment Manager will notify the Airport Authority of the downgrade with a recommendation on the disposition of the security. The Airport Authority will provide written instructions to the Investment Manager regarding the disposition of a security that is below the minimum acceptable rating.

#### MATURITY LIMITATIONS

The Authority's weighted average maturity goal during any calendar year will be established based on the recommendations of the Investment Manager and may be reviewed and adjusted at any time based on the recommendations of the Investment Manager.

For purposes of this policy, the "A" category will include Standard & Poor's ratings of "A+", "A" and "A-"; Moody's Investor Services ratings of "A1", "A2" and "A3"; and Fitch Ratings of "A+", "A" and "A-".

#### PURCHASE OF SECURITIES/DEPOSITS

Transactions shall be made with reputable banks and brokers who are experienced, knowledgeable and offer service. Before placing deposits, comparisons of at least three eligible financial institutions shall be obtained. The brokers approved by the Investment Manager (Columbia Management Investment Advisors LLC) will be utilized.

#### PAYMENT FOR SECURITIES AND SAFEKEEPING

All securities purchased shall be delivered against payment (DVP), and held in safekeeping as evidenced by safekeeping receipts.

#### PORTFOLIO DIVERSIFICATION

To maintain a diversified portfolio, a maximum percentage limitation has been set for each type of investment. If an investment percentage-of-portfolio limitation were to be exceeded due to an incident, such as fluctuation in portfolio size, the affected investments may be held to maturity to avoid losses or if no loss is indicated, the Treasurer may reconstruct the portfolio if in his/her judgment it appears prudent, taking into consideration the expected length of time to bring the portfolio back into balance.

#### **INVESTMENT RESOURCES**

Information concerning investment opportunities and market developments will be gained by maintaining contact with the financial community and the media.

#### **CASH MANAGEMENT**

Cash will be invested as close to 100% of collected funds as possible taking into consideration cash flow information given to the Treasurer.

#### REPORTING REQUIREMENTS

The Treasurer shall annually submit to the Airport Authority a statement of investment policy.

The Treasurer shall submit a monthly report, that meets all Government Code requirements, to the Airport Authority showing the type of all investments, including any made and maturing between monthly reports, showing institution, date of maturity, amount of deposit or cost of security, current market value of all securities with a maturity of more than 12 months, rate of interest, statement relating the report to the Statement of Investment Policy, statement that there are sufficient funds to meet the next six months obligations, and such data as may be required by the Airport Authority.

#### **INTERNAL CONTROLS**

A system of internal controls shall be established and documented in writing. The controls shall be designed to prevent losses of public funds arising from fraud, employee error, misrepresentation of third parties, unanticipated changes in financial markets, or imprudent actions by employees and officers of the Government Agency.

# EXHIBIT A-1 PORTFOLIO GUIDELINES

INVESTMENTS	MAXIMUM AMOUNT	MAXIMUM MATURITY
U.S. Agency Securities	70%	5 YEARS
Corporate Term Notes	30% (note 1)	5 YEARS
Local Agency Investment Fund	\$20 MILLION	N/A
Bankers Acceptances	15% (note 1)	6 MONTHS
Non-Negotiable Certificates Of Deposit	15% (note 1)	5 YEARS
Negotiable Certificates Of Deposit	15% (note 1)	5 YEARS
Commercial Paper	15% (note 1)	9 MONTHS
Repurchase Agreements	10%	1 YEAR
Money Market Funds (note 2)	20%	N/A
U.S. Treasury Securities	NO LIMIT	5 YEARS

Footnotes:

- (1) Maximum amount of any one issuer is 5%.
- (2) U.S. Treasury obligations only.

#### STAFF REPORT PRESENTED TO THE BURBANK-GLENDALE-PASADENA AIRPORT AUTHORITY FEBRUARY 5, 2024

## AMENDMENT NO. 3 TO AIRPORT USE AGREEMENT AVELO AIRLINES, INC.

Prepared by
Scott Kimball, Deputy Executive Director
Operations, Business and SMS

#### **SUMMARY**

At its special meeting on January 16, 2024, the Finance and Administration Committee ("Committee") voted unanimously (3–0) to recommend that the Commission approve the proposed Amendment No. 3 ("Amendment") to the Airport Use Agreement ("AUA") with Avelo Airlines, Inc. ("Avelo") for the reduction of 368 square feet of exclusive use space.

#### **BACKGROUND**

On February 16, 2021, the Authority entered into an AUA with Avelo to facilitate the development, promotion, and improvement of air commerce.

This AUA with Arvelo has been amended twice through the years, the last amendment approved on February 7, 2022, which extended the term of AUA to June 30, 2025.

Under the AUA, Avelo leases approximately 1,133 square feet of exclusive use space for office and storage space for its airline operation.

On November 21, 2023, Avelo notified the Authority of a desire to return 290 square feet of office space and 78 square feet of ramp storage space.

#### DETAILS

Location of space proposed to be returned:

- 290 square feet of office space located in the East Concourse; Terminal A
- 2. 78 square feet of ramp storage space located in East Concourse; Terminal A

#### **IMPACT ON REVENUE**

The proposed Amendment reduces revenue by \$6,670 per year for the return of 290 square feet of office space and \$681.72 per year for the return of 78 square feet of ramp storage space.

#### **RECOMMENDATION**

At its special meeting on January 16, 2024, the Committee voted unanimously (3–0) to recommend that the Commission approve the proposed Amendment with Avelo and authorize the President to execute same.

## AMENDMENT NO. 3 TO AIRPORT USE AGREEMENT

(Burbank-Glendale-Pasadena Airport Authority / Avelo Airlines)

This AMENDMENT NO. 3 ("Third Amendment") to the February 16, 2021 Airport Use Agreement (as amended, the "Agreement") executed by the Burbank-Glendale-Pasadena Airport Authority ("Authority"), a California joint powers agency, and Avelo Airlines, Inc. ("Airline"), a Nevada corporation formerly known as TEM Enterprises, is dated \_\_\_\_\_\_\_, 2023 for reference purposes.

#### RECITALS

- A. The parties executed the Agreement to set forth their respective rights, privileges, and obligations with respect to Airline's use and occupancy of the Bob Hope Airport and to facilitate the development, promotion, and improvement of air commerce.
- B. The parties have executed an April 19, 2021 First Amendment to the Agreement and a February 7, 2022 Second Amendment to the Agreement.
- C. The parties desire to further amend the Agreement to terminate the Agreement as to certain Exclusive Use Space and reduce the rent payable under the Agreement.

#### **NOW, THEREFORE,** the parties agree as follows:

- **2. Reduction in Rent.** As of the Effective Date, Section 6.01 of the Agreement shall be deleted and shall be replaced with the following:
- "6.01. Rental. Airline shall pay to the Authority as rent for the Exclusive Use Space during the term hereof, without notice or demand and without deduction or setoff, the amounts set forth in this Section 6.01 ("Rental"). Said Rental shall be payable monthly, in advance, on or before the first (1st) day of each month, and shall be subject to adjustment as provided in Article VII.
- (a) For <u>109</u> square feet of office space in building 9, a monthly sum computed at the rate of \$20.70 per square foot per year.
- (b) For N/A square feet of ticket counter space, a monthly sum computed at the rate of \$26.45 per square foot per year.
- (c) For N/A square feet of ramp storage space, a monthly sum computed at the rate of \$8.74 per square foot per year.
- (d) For <u>94</u> square feet of operations office space, a monthly sum computed at the rate of \$17.71 per square foot per year.
- (e) For N/A square feet of baggage make up space, a monthly sum computed at the rate of \$8.74 per square foot per year.

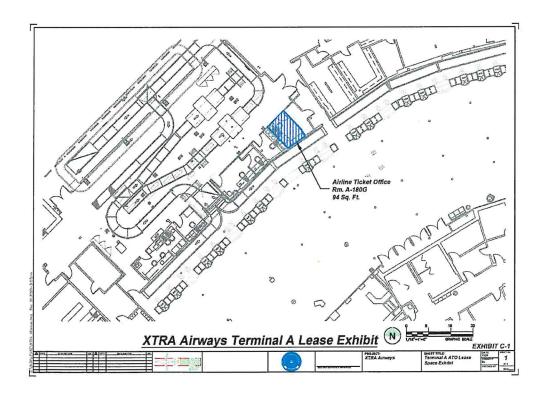
(f) For $N/A$ square feet of office the rate of \$23.00 per square foot per year.	space in the East Concourse, a monthly sum computed a
(g) For $\underline{N/A}$ square feet of cargo puper square foot per year.	ublic parking, a monthly sum computed at the rate of \$0.60
(h) For <u>26</u> square feet of termina \$20.70 per square foot per year.	al storage space, a monthly sum computed at the rate of
(i) For <u>536</u> square feet of office per square foot per year."	e space, a monthly sum computed at the rate of \$20.70
3. Counterparts. This Third Amendment may be shall be deemed an original and all of which taken together.	be executed in any number of counterparts, each of which either shall constitute one and the same document.
4. <b>Preservation of Agreement.</b> Except as exprovisions of the Agreement (as previously amended) s	pressly modified by this Third Amendment, all of the shall remain unaltered and in full force and effect.
TO EFFECTUATE THIS THIRD AMENDME representatives to execute this Third Amendment by sign	CNT, the parties have caused their duly authorized gning below.
AVELO AIRLINES, INC.	
J	P
Ву:	By:
Print Name: TREVOR YEAVY	Print Name: Danel Camplo
□ Chairperson □ President   Vice President	☑ Secretary □ Asst. Secretary □ Chief Finance Officer □ Asst. Treasurer
[Pursuant to California Corporations Code Section 313, holds at least one of the offices designated on each line	both signature lines must be executed unless the signatory c.]
BURBANK-GLENDALE-PASADENA AIRPORT	AUTHORITY
By:	
Print Name:	
Title:	
Approved as to form:	
Richards, Watson & Gershon A Professional Corporation	

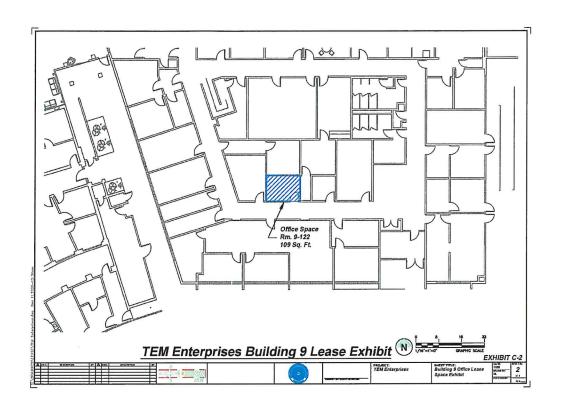
**EXHIBIT C** 

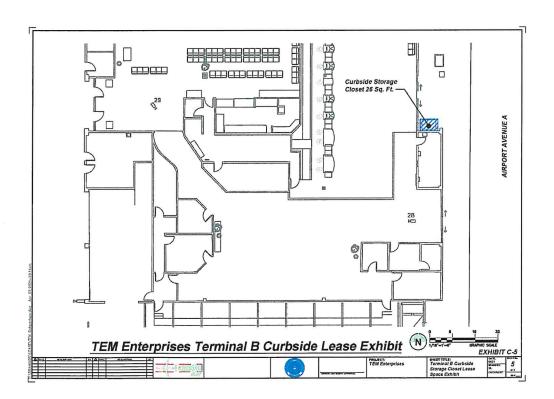
#### **Description of Exclusive Use Space**

Area	<b>Square Footage</b>
Operations Office Space 9-122	109
Airline Ticket Office A-180G	94
Breakroom E-163G	N/A
Ramp Storage Space A5, E-150	N/A
Terminal Storage Space	26
Office Space (Room 110)	536
Baggage Service Office Space	N/A
Cargo Bay and Associated Office Space	N/A
Cargo Public Parking	N/A
Baggage Make up Space	N/A

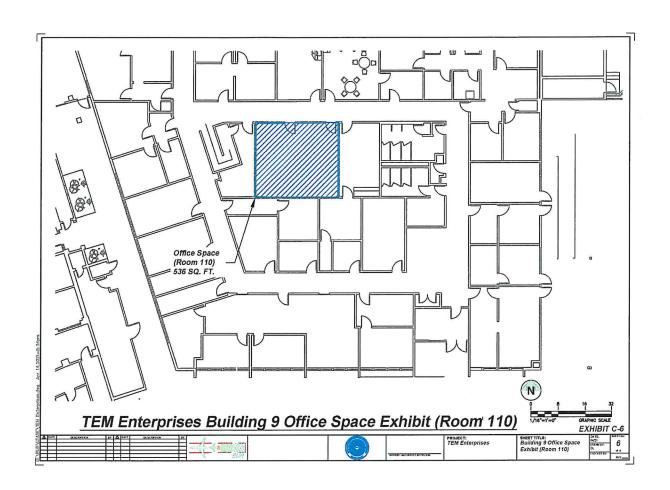
See attached plot plan for layout of above space at Airport.







12285-0001\2892168v1.doc



#### STAFF REPORT PRESENTED TO THE BURBANK-GLENDALE-PASADENA AIRPORT AUTHORITY FEBRUARY 5, 2024

# DECLARATION OF INTENT TO USE BOND PROCEEDS FOR REIMBURSEMENT OF PROJECT EXPENDITURES INCURRED BEFORE BOND ISSUANCE PURSUANT TO U.S. TREASURY REGULATIONS SECTION 1.150-2

Presented by John T. Hatanaka Senior Deputy Executive Director

#### **SUMMARY**

The Authority plans to sell bonds to finance cost for the Replacement Passenger Terminal ("RPT") project. The current plan of finance anticipates the issuance of bonds in the second quarter of 2024, but the Authority may incur project expenditures before then. Pursuant to federal tax law, the Authority can make an official declaration of the intent under U.S. Treasury Regulations Section 1.150-2 to allow for the use of tax-exempt bond proceeds to make reimbursements for expenditures incurred before bond issuance.

At its special meeting on January 24, 2024, the Executive Committee ("Committee") voted unanimouslu (3–0) to recommend that the Commission adopt proposed Resolution No. 509 to declare the intent to reimburse for RPT project expenditures incurred before bond issuance date.

#### **DETAILS**

The RPT project is underway. It is anticipated that a significant portion of the cost of the project will be funded by bond proceeds. Staff has been working with the financing team so that the Authority may issue bonds in the second quarter of 2024. The bonds may include a combination of traditional tax-exempt bonds, alternative minimum tax ("AMT") bonds and taxable bonds.

Under federal tax law, a local government may issue tax-exempt bonds to fund capital projects, if requirements are met. For a holder of tax-exempt bonds, the interest earnings from the bonds are exempt from federal and, often, state and local income taxes. Because of this advantage, tax-exempt bonds usually carry lower interest rates, resulting in cost savings to the issuer's benefit.

Many components of a municipal airport project do not meet all of the federal tax requirements for traditional tax-exempt bonds. Those components often can be financed with AMT bonds. For a holder of AMT bonds, the interest earnings from the bonds are specific items of tax preference for purposes of the federal alternative minimum tax. Thus, AMT bonds usually carry higher interest rates in comparison to traditional tax-exempt bonds, but still have lower interest rates relative to taxable bonds.

The Authority may also issue taxable bonds to fund any component of the RPT project that does not meet the requirements for traditional tax-exempt bonds or AMT bonds. At this time, no taxable bonds are anticipated for the 2024 issuance.

2909419.2
STAFF REPORT\COMMISSION\2-5-2024
DECLARATION OF INTENT TO USE BOND PROCEEDS FOR REIMBURSEMENT
OF PROJECT EXPENDITURES INCURRED BEFORE BOND ISSUANCE PURSUANT
TO U.S. TREASURY REGULATIONS SECTION 1.150-2

Pursuant to federal tax law, the Authority may use proceeds of tax-exempt bonds (including AMT bonds) to make reimbursements for eligible project expenditures incurred before the bond issuance date, if the Authority makes an official declaration of intent under U.S. Treasury Regulations Section 1.150-2. The proposed resolution will serve as such declaration.

As the RPT project design-build team moves forward, it is possible that the Authority will need to incur reimbursement-eligible expenditures before the bond issuance. Staff recommends that the adoption of the proposed resolution, to preserve the option of using bond proceeds for reimbursement. This resolution will serve only as the declaration of intent under the U.S. Treasury Regulations. It does not bind the Authority with respect to the issuance of the bonds or the incurrence of expenditure. Staff anticipates presenting resolutions for the authorization of bonds and related documents in March.

#### RECOMMENDATION

At its special meeting on January 24, 2024, the Committee voted unanimously to recommend that the Commission adopt the proposed Resolution No. 509 to declare the intent to reimburse for RPT project expenditures incurred before bond issuance date.

#### **RESOLUTION NO. 509**

#### A RESOLUTION OF THE

BURBANK-GLENDALE-PASADENA AIRPORT AUTHORITY COMMISSION DECLARING THE OFFICIAL INTENT OF THE BURBANK-GLENDALE-PASADENA AIRPORT AUTHORITY TO REIMBURSE ITSELF FOR CERTAIN CAPITAL EXPENDITURES FROM THE PROCEEDS OF DEBT OBLIGATIONS

The Commission of the Burbank-Glendale-Pasadena Airport Authority finds, resolves and determines as follows:

#### Section 1. Findings.

- A. The Authority intends to acquire, construct, improve and equip certain facilities at the Bob Hope Airport (commonly known as Hollywood Burbank Airport), including but not limited to a 14-gate replacement passenger terminal, parking facilities, roadways, and other support and related facilities (the "Project").
- B. The Authority expects to pay certain capital expenditures in connection with the Project prior to the issuance by it of debt obligations for the purpose of financing costs associated with the Project (such expenditures paid before issuance of debt, the "Reimbursement Expenditures").
- C. The Authority reasonably expects that debt obligations, which may include debt issued as interim financing, in an amount not expected to exceed \$1,000,000,000 will be issued by it for the purpose of financing costs of the Project and that certain of the proceeds of such debt obligations will be used to reimburse the Reimbursement Expenditures.
- D. With respect to applicable debt obligations, Section 1.150-2 of the United States Treasury Regulations requires the Authority to declare its reasonable official intent to reimburse prior expenditures for the Project with proceeds of a subsequent borrowing.
- E. Proceeds of such debt obligations will be allocated to Reimbursement Expenditures no later than 18 months after the later of (i) the date the cost is paid, or (ii) the date the Project (or each component thereof) is placed in service or abandoned (but in no event more than three years after the cost is paid).
- <u>Section 2</u>. <u>Adoption for Purposes of Treasury Regulations Section 1.150</u>. This resolution is adopted by the Authority solely for purposes of establishing compliance with the requirements of Section 1.150-2 of the United States Treasury

Regulations, and does not bind the Authority to make any expenditure, incur any indebtedness, or proceed with the Project.

declares its official intent to use proceeds of debt obligations to reimburse itself for

Section 3.

Jess Talamantes, Secretary

<u>Declaration of Intent to Reimburse</u>. The Authority hereby

Reimbursement Expenditures.

Section 4. Effective Date. This Resolution shall be effective upon adoption. Adopted this \_\_\_\_day of \_\_\_\_, 2024.

Felicia Williams, President

Attest:

-4-

STATE OF CALIFORNIA	)
COUNTY OF LOS ANGELES	) ss. )
regularly adopted by the Con	ertify that the foregoing resolution was duly and missioners of the Burbank-Glendale-Pasadena meeting held on theday of 2024 by
AYES:	
NOES:	
ABSENT:	
	Frank R. Miller, Assistant Secretary
	i idilk i k. Millel, Assistalit decietaly

#### STAFF REPORT PRESENTED TO THE BURBANK-GLENDALE-PASADENA AIRPORT AUTHORITY FEBRUARY 5, 2024

## APPROVAL OF TASK ORDER 4 REPLACEMENT PASSENGER TERMINAL PROJECT

Prepared by Patrick Lammerding
Deputy Executive Director, Planning and Development

#### SUMMARY

At its special meeting on January 24, 2024, the Executive Committee ("Committee") voted unanimously (3–0) to recommend that the Commission approve a proposed Task Order 4 for Holder Pankow Tec, a Joint Venture ("HPTJV"), copy attached, in the amount of \$55,750,716 to fund the following items related to the construction of the Replacement Passenger Terminal ("RPT") Project.

Component Guaranteed Maximum Price ("CGMP"):

- 1. CGMP 04, Site Utilities \$13,249,507
- 2. CGMP 05, Terminal Structure Steel \$42,501,209

#### BACKGROUND

On December 19, 2022, the Commission awarded HPTJV a design-build agreement for the RPT Project. HPTJV has begun design and preconstruction efforts and has reached several milestones, including the design concept selection by the Commission on April 17, 2023. The design-build agreement includes provisions allowing for the submission of Component Guaranteed Maximum Price ("CGMP") proposals for incremental elements of the work prior to execution of the final Guaranteed Maximum Price ("GMP") proposal. Submittal requirements and preparation guidelines for CGMP proposals are addressed in PR-04 of Exhibit H of the design-build agreement.

To date, the Commission has approved Task Order 1 for design services in the amount of \$55,000,00, and Task Orders 2 and 3 for preconstruction services in the amounts of \$76,933,511 and \$19,280,948 respectively. The proposed Task Order 4 in the amount of \$55,750,716 would bring the total commitment to \$55,000,000 for design and \$151,965,175 for preconstruction services and materials.

Task Order 1 for design services is funded through an approved FAA Passenger Facility Charge application. Task Orders 2 and 3, and proposed Task Order 4, are initially to be funded through a combination of available grants, and the \$200 million commercial paper program the Authority has available for interim financing until a planned issuance of General Airport Revenue Bonds ("GARBs") for construction funding is undertaken in late spring 2024.

The commitments for these Task Orders do not reflect the intended cash demands for these Task Orders. Estimated cash flows for the proposed CGMPs are attached to this staff report which reflects a cash outlay requirement of \$198,743 for site utility work and \$1,912,554 for the procurement of the terminal steel through FY 2024.

#### 1. CGMP – 04 - Site Utilities: \$13,249,507

- 1. This scope of work includes the storm sewer, sanitary sewer, domestic water, and recycled water piping and structures to provide a complete & functional wet system for the site.
- 2. This subcontract is anticipated to be executed in February 2024.
- 3. This CGMP is \$1,685,277 under the 30% estimate budget for this element of work.
- 4. DBE participation for CGMP 4 will be 25%.
- 5. Invoice draws for this scope of work is anticipated to be between April 2024 and December of 2025. See cashflow attachment.

#### 2. CGMP – 05 - Terminal Structure Steel: \$42,501,209

- 1. This scope of work includes purchase of material and erection of Terminal structural steel, metal decking, and stairs. Additionally, this scope includes the structural steel associated with the silver screen canopy.
- 2. This subcontract is anticipated to be executed in February 2024.
- 3. This CGMP is \$3,519,213 under the 30% estimate budget for this element of work.
- 4. Steel mill order is anticipated to be placed in April 2024.
- 5. Steel erection is anticipated to commence in August 2024.
- 6. DBE participation for CGMP 5 will be 25%.
- 7. Invoice draws for this scope of work is anticipated to be between March 2024 and November of 2025. See attached cash flow.

The current procurement plan assumes that the GMP proposal will be submitted to the Commission for consideration in April FY 2024.

#### <u>FUNDING</u>

The adopted FY 2023-2024 budget included appropriations as placeholders, subject to modification as the fiscal year progresses, for RPT Project early works and preconstruction expenditures in the amount of \$123,483,956. With the proposed Task Order 4, the total commitments for these expenditures total \$151,965,175. While these Task Order commitments to date exceed the original budget estimate, these costs are to be funded through applicable federal grants and supported with rollover issues from the commercial paper program until the issuance of the construction financing through the issuance of GARBs currently planned for the late spring of 2024.

Separately, the design services (Task Order 1 for \$55,000,000) is funded through an already approved Federal Aviation Administration Passenger Facility Charge Application.

#### RECOMMENDATION

At its special meeting on January 24, 2024, the Committee voted unanimously (3–0) to recommend that the Commission approve proposed Task Order No. 4 in the amount \$55,750,716 for HPTJV and authorize the Executive Director to execute same.

#### **CGMP 04 - Site Utilities**

Estimated Cash Flow by Month 01.17.24

	January-24	\$	-
	February-24	\$	-
	March-24	\$	-
	April-24	\$	33,124
2024	May-24	\$	66,248
	June-24	\$	99,371
	July-24	\$	165,619
	August-24	\$	298,114
	September-24	\$	529,980
	October-24	\$	529,980
	November-24	\$	529,980
	December-24	\$	794,970
	January-25	\$	1,059,961
	February-25	\$	1,589,941
	March-25	\$	1,589,941
	April-25	\$	1,457,446
	May-25	\$	1,192,456
2025	June-25	\$	927,465
20	July-25	\$	794,970
	August-25	\$	662,475
	September-25	\$	397,485
	October-25	\$	264,990
	November-25	\$	132,495
	December-25	\$	132,495
'		Ļ	12 240 507

\$ 13,249,507

CGMP 05 - Terminal Steel

Estimated Cash Flow by Month 01.17.24

2024	January-24	\$	-
	February-24	\$	-
	March-24	\$	106,253
	April-24	\$	212,506
	May-24	\$ \$	531,265
	June-24		1,062,530
	July-24	\$	1,381,289
	August-24	\$	2,231,313
	September-24	\$	5,950,169
	October-24	\$	4,887,639
	November-24	\$	4,675,133
	December-24	\$	3,400,097
	January-25	\$	3,400,097
	February-25	\$	2,550,073
	March-25	\$	2,550,073
	April-25	\$	2,550,073
	May-25	\$	2,550,073
2025	June-25	\$	1,700,048
	July-25	\$	318,759
	August-25	\$	318,759
	September-25	\$	1,275,036
	October-25	\$	637,518
	November-25	\$	212,506
	December-25	\$	-
		\$	42 501 209

\$ 42,501,209

STAFF REPORT\COMMISSION\2-5-2024 APPROVAL OF TASK ORDER 4 REPLACEMENT PASSENGER TERMINAL PROJECT 2912232.4